HP Engage One Pro All-In-One system

FRONT VIEW



Overview

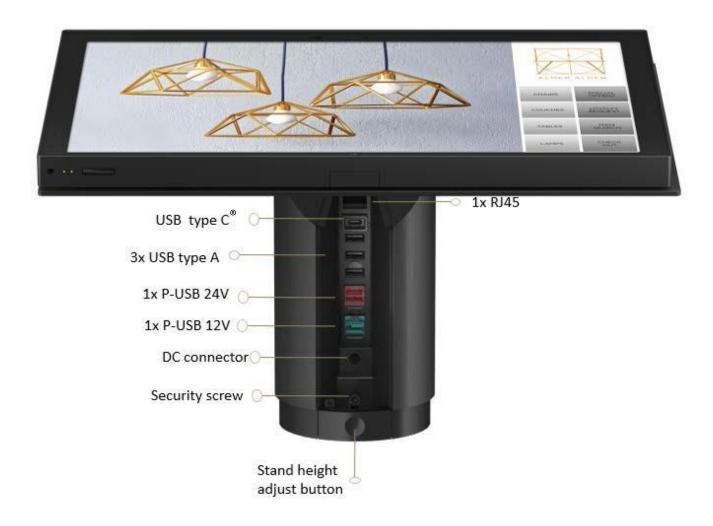
REAR VIEW





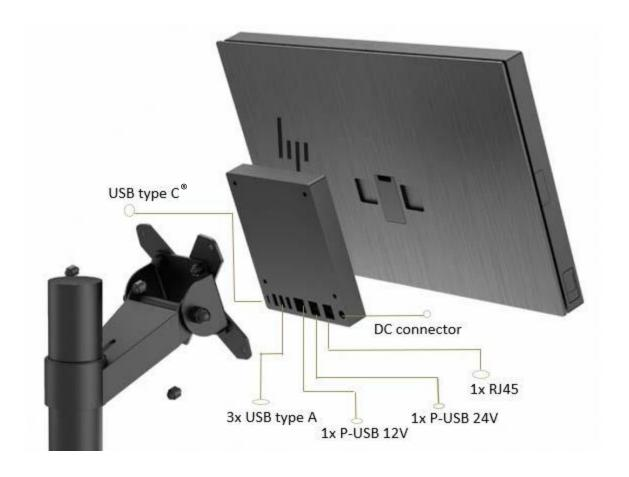
Overview

HP Engage One Pro Column hub



IMPORTANT: To avoid damage to the computer, DO NOT plug a telephone cable into the cash drawer jack.

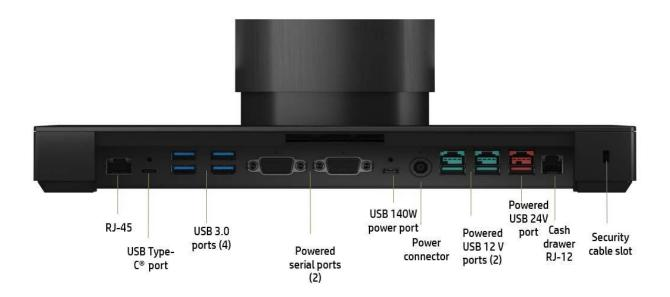
HP Engage One Pro VESA hub



IMPORTANT: To avoid damage to the computer, DO NOT plug a telephone cable into the cash drawer jack.

Overview

HP Engage One Pro Advanced Fan-less Hub



IMPORTANT: To avoid damage to the computer, DO NOT plug a telephone cable into the cash drawer jack.



Overview

Component Breakdown

- Head unit: Choice of 3 screen sizes: 15.6", 19.5", 23.8".
 Landscape or portrait orientation
- 2. Stand: Choice of 4: Performance stand, Pro stand, Vertical stand, Slim VESA wall mount
- 3. Stability Base Plate & U-Shape Adapter
- 4. Hub: 3 Options based on I/O requirements: Column Advance hub, VESA mount hub

Not shown: Head unit connects with hub through a 140W Cable with secure screwed to connectivity base





Component Breakdown



Overview

HP Engage One Pro Stand Features



- 1. Performance Stand-Height adjustable 50mm, tilt 40° -120°
- 2. Engage One Pro stand- tilt 40° 120°
- 3. Engage One Vertical stand- tilt 15° -40°

Stand Configurations

*NOTE: HP Engage One Pro & HP Engage One Pro Vertical stand can be configured in the same way as the Performance stand shown in these pictures



HP Engage One Pro AiO Slim VESA wall mount (100x100mm)



HP Engage One Pro AiO Performance* Stand Clean Counter Mount No stability plate-includes Counter Mounting Bracket**

**includes Counter Mounting Bracket (Requires 94mm hole)



HP Engage One Pro AiO Performance* stand with Stability Base Plate



HP Engage One Pro AiO System Performance* stand with Stability Base Plate-Hub attached

At A Glance

- Choice of 2 colors: Ebony Black & Ceramic White*
 - *White only available in 15.6" and 23.8"
- Choice of 2 orientations: Landscape & portrait
- Landscape Choice of with or without Camera
- Choice of 3 Long lifecycle performance All-in-One (AiO) Retail System for retail and hospitality markets operator display:
 - o 15.6" diagonal, FHD (1920 x 1080), touch, IPS, UWVA, anti-glare, 400 nits, 45% NTSC
 - 19.5" diagonal, FHD (1920 x 1080), touch, VA, UWVA, anti-glare, 450 nits, 72% NTSC
 - 23.8" diagonal, FHD (1920 x 1080), touch, IPS, UWVA, anti-glare, 625 nits, 72% NTSC
 - Note: Actual brightness will be lower with touch screen
- Choice of 3 column stand:
 - HP Engage One Pro Performance stand
 - HP Engage One Pro stand
 - o HP Engage One Pro Vertical stand
- Choice of Mounting:
 - Clean counter- Place the connectivity hub under the counter
 - o All together- Place the hub directly under the stand
 - o Slim VESA wall mount- Place the head unit on the wall
 - Pole mount- -Place the head unit on a single or back-to-back pole
- Intel® Q470E chipset, 65W Processors
- Processor choices:
 - o 10th Generation Intel® Core™ i9 processor
 - 10th Generation Intel® Core™ i7 processor
 - o 10th Generation Intel[®] Core[™] i5 processor
 - o 10th Generation Intel® Core™ i3 processor
 - Intel[®] Pentium[®] processor
 - Intel® Celeron® processor
 - Integrated: Intel® UHD Graphics 610 on Celeron & Pentium: Intel® UHD Graphics 630 on i3 to i9
 - o 16GB Intel® Optane™ Memory H10 with Solid State Storage
 - o Intel® Ethernet Connection I219LM GbE LOM integrated network connection
 - Intel® Wi-Fi 6 AX201 (2x2) and Bluetooth® 5 combo, non-vPro® Intel® Wi-Fi 6 AX201 (2x2) and Bluetooth® 5 combo, vPro® Intel® Wi-Fi 6 + BT5 (802.11AX 2x2)
- Operating System choices:
 - Windows 11 Pro 64-bit / Windows 10 Pro 64-bit / Windows 10 IoT Enterprise 2019 LTSC 64
 - o FreeDOS 2.0
 - SUSE Linux® Enterprise Desktop 15 (certification only)
 - Android 11 AOSP / Android 11 GMS
- Connectivity Base Choices
 - o HP Engage One Column hub:
 - HP Engage One VESA hub
 - o HP Engage One Advanced Fan-less hub
- Integrated peripheral options (can also be purchased and installed separately)
- HP Engage One Pro MSR
- HP Engage One Pro Bar Code Scanner (choose between 3 locations: left, right, bottom) of the head unit
- HP Engage One Pro Fingerprint Reader
- HP Engage One Pro 6x6 Customer facing display with 2x20 line display emulation **
 - **The 2x20 line display emulation can be used on 6.6" CFD and future CFDs for Engage One Pro Virtual Line Display will work with any display. It defaults to 2x20, it can also be used for any other size line display such as 3x16 or 3x20, 5x10
- Virtual Line Display will work with any display. It defaults to 2x20,, it can also be used for any other size line display such as 3x16 or 3x20, 5x10
- Industry-standard 100mm VESA mounting pattern allows for flexible use without the optional stand (Mounting hardware sold separately)
- (2) Two DDR4 Memory Slots (64 GB Maximum)
- Realtek RTL8153 AH Ethernet Connection



- Intel & Realtek WLAN Options
- Trusted Platform Module (TPM 2.0)
- HP BIOSphere with HP Sure Start technology
- Cable Management Features
- ENERGY STAR® certified configurations available, EU Compliant, RoHS2 Compliant, EPEAT® registered configurations available
- Standard Warranty Options 90/90/90, 1/1/1, 3/3/3: Plus Optional Care Packs
- 64 GB DDR4-3200 SDRAM Transfer rates up to 3200 MT/s.
- 2 SODIMM Memory slots
- 1 M.2 expansion slot
- 2xM.2 Storage slots
- 128 GB to up to 1 TB PCle® NVMe™ SSD
- 128 GB to up to 1 TB PCle® NVMe™ SSD
- 256 GB to up to 512 GB PCle[®] NVMe[™] SS
- Integrated HD audio with Realtek ALC3247 codec with standards internal speakers and stereo headphone jack, 2W)
- HP Credential Guard; HP Device Guard; HP Support Assistant; HP BIOSphere with Sure Start Generation 6.0
- HP Sure Sense; HP Sure Click (Standard); HP Sure Admin; HP MIK (SCCM Integration); HP Image Assistant; HP BIOSphere with SureStart Gen6; HP Client Security Manager Gen7; HP Sure Recover Gen3; HP Sure Run Gen3
- Intel® vPro® with AMT 11.0; TPM 2.0; HP System Software Manager; HP Image Assistant; HP Client Security Manager
- Display head Ports and Connectors: 1 audio-out; 2 SuperSpeed USB Type-A 5Gbps signaling rate; 2 SuperSpeed USB Type-A 5Gbps signaling rate (HP Sleep and Charge); 1 RJ-45 USB NIC; 1 140W data port Side: 1 Security lock slot
- Choice of 3 connectivity hubs:

O HP Engage One Pro Column hub:

- 3 SuperSpeed USB Type-A 5Gbps signaling rate
- 1 RJ-45 NIC
- 1 DC connector
- 2 USB 2.0 Type-A
- 1 SuperSpeed USB Type-C[®] 5Gbps signaling rate (27 W Power Delivery, Alt Mode DisplayPort™)
- 1x 140W data port
- 1x P-USB 12V
- 1x P-USB 24V

HP Engage One Pro VESA hub:

- 3 SuperSpeed USB Type-A 5Gbps signaling rate
- 1 RJ-45 NIC
- 1 DC connector
- 2 USB 2.0 Type-A
- 1 SuperSpeed USB Type-C[®] 5Gbps signaling rate (27 W Power Delivery, Alt Mode DisplayPort™)
- 1 140W data port
- 1x P-USB 12V
- 1x P-USB 24V

HP Engage One Pro Advance fan-less hub

- 1 cash drawer connector
- 3 USB Type-A; 2 power serials
- 4 SuperSpeed USB Type-A 10Gbps signaling rate, 1 RJ-45 NIC
- 1 DC connector
- 1 SuperSpeed USB Type-C[®] 5Gbps signaling rate (27 W Power Delivery, Alt Mode DisplayPort™)
- 1 x140W data port]
- 2x P-USB 12V
- 1x P-USB 24V
- Combination of Advance hub with Column hub; Combination of Advance hub with VESA hub.

NOTE: See important legal disclosures for all listed specs in their respective features sections.



Overview

SECURITY DISCLAIMERS:

HP Essential Security requires Windows 10, includes various HP Sure security features and is available on HP Elite and Workstation products. See product details for included security features.

HP Manageability Integration Kit can be downloaded from http://www8.hp.com/us/en/ads/clientmanagement/overview.html.

HP Sure Recover Gen3 is available on select HP PCs and requires an open network connection. Not available on platforms with multiple internal storage drives. You must back up important files, data, photos, videos, etc. before using HP Sure Recover to avoid loss of data. HP Sure Recover Gen3 requires an open network connection. You must back up important files, data, photos, videos, etc. before use to avoid loss of data.

HP Sure Start Gen6 is available on select HP PCs.

HP Sure Click is only supported on Intel Core i3, i5, i7 and i9 processors.

HP Sure Click, Sure Run, Sure Recover & Sure Sense is supported on Win 10 Pro & Win 10 IoT Enterprise 2019 LTSC; but not on Win 10 IoT Enterprise 2016 LTSB.

For the methods outlined in the National Institute of Standards and Technology Special Publication 800-88 "Clear" sanitation method. HP Secure Erase does not support platforms with Intel® Optane™.

HP BIOSphere Gen6 is available on select HP Pro and Elite PCs. See product specifications for details. Features may vary depending on the platform and configurations.



Features

OPERATING SYSTEM

Preinstalled Windows 11 Pro 64-bit ¹

Windows 10 IoT Enterprise 2019 LTSC 64

FreeDOS 3.0 Android 11 AOSP³ Android 11 GMS³

Certified SUSE Enterprise Linux 15 SP3²

NOTE:

 Not all features are available in all editions or versions of Windows. Systems may require upgraded and/or separately purchased hardware, drivers, software or BIOS update to take full advantage of Windows functionality. Windows 10 is automatically updated, which is always enabled. ISP fees may apply and additional requirements may apply over time for updates. See http://www.windows.com

2. SUSE Enterprise Linux 15 SP2 YES Certification on a single platform configuration. More information about SUSE

YES certification on https://www.suse.com/partners/ihv/yes/

The following features are not supported by SUSE Linux Enterprise Desktop:

- Power Management features
- Multi-touch capabilities
- Systems configured with Linux do not qualify for ENERGY STAR®
- 3. Only available on certain configurations (please ask sales representative)

Adapters and Cables

- HP USB-C® to DisplayPort
- HP USB-C® to HDMI
- HP USB-C® to VGA
- USB to Serial Port Adapter

NETWORKING/COMMUNICATIONS

- Intel® I219-LM Gigabit Network Connection LOM (standard)
- Intel® Wi-Fi 6 AX201 + BT5 (802.11AX 2x2 vPro, supporting gigabit data rate)*, **
- Intel® Wi-Fi 6 AX201 + BT5 (802.11AX 2x2 non-vPro, supporting gigabit data rate)*, **
- Realtek RTL8822CE 802.11ac 2x2 Wi-Fi® + BT5***

*Wireless access point and Internet service required and not included. Availability of public wireless access points limited. The specifications for the 802.11ax WLAN are draft specifications and are not final. If the final specifications differ from the draft specifications, it may affect the ability of the PC to communicate with 802.11ax WLAN devices. Wi-Fi 6 requires a wireless router, sold separately, that supports 802.11ax (Wi-Fi 6). Only available in countries where 802.11ax is supported.

** Wi-Fi 5 is designed to support gigabit data rate when transferring files between two devices connected to the same router. Requires a wireless router, sold separately, that supports 80MHz and higher channels.

***Wireless access point and internet service required and sold separately. Availability of public wireless access points limited. Wi-Fi 5 (802.11 ac) is backwards compatible with prior 802.11 specs.

NEAR FIELD COMMUNICATION



Features

WNC XRAV-1 NFC

PORTS

HP Engage One Pro Head unit I/O:

- 1x 140W data port (PDO cable to Head Unit)¹
- 1x RJ45 vPro NIC
- 1x UAJ (Audio jack)
- 4x Integrated USB-A Gen1 Peripherals ports
- 2x USB3.2 G1 Type-A / 900mA
- 2x USB3.2 G1 Type-A / 2.2A

Internal access door for the SSD and USB-Port Type A on Motherboard Dimensions for USB-Port Type A: 55mm L includes plug / 16mm W / 8mm

HP Engage One Pro Column hub I/O

- 3x USB3.2 G2 Type-A / 900mA
- 1x RJ45 (cable direct from Head unit)
- 1x DC connector
- 1x P-USB 12V
- 1x P-USB 24V
- 1x USB3.2 G1 Type-C® DP Alt Mode / 27W
- 1x 140W data port (PDO cable to Head Unit)1

HP Engage One Pro VESA hub I/O

- 3x USB3.1 G1 Type-A / 900mA
- 1x RJ45 (cable direct from Head unit)
- 1x DC connector
- 1x P-USB 12V
- 1x P-USB 24V
- 1x USB3.2 G1 Type-C[®] DP Alt Mode / 27W
- 1x 140W data port (PDO cable to Head Unit) ¹

HP Engage One Pro Advanced Fan-less hub I/O

- 1x RJ12 Cash Drawer
- 2x 12V P-USB
- 1x 24V P-USB
- 2x DB9 P-Serial
- 4x USB3.2 G1 Type A/900mA
- 1x RJ45 USB NIC
- 1x DC connector
- 1x USB3.1 G2 Type-C® DP Alt Mode / 27W
- 1x 140W data port (PDO cable to Head Unit) ¹

NOTE 1: HP 140W port only compatible with the 140W cable included with the product. Cable required for the HP Engage One Pro to operate

USB SPECIFICATION

SpeedTerminologyHi-Speed USB 480Mbps signaling rateUSB 2.0SuperSpeed USB 5Gbps signaling rateUSB 3.2 Gen 1



Features

SOFTWARE COMPONENTS AND APPLICATIONS

BIOS

- HP BIOSphere Gen6
 - Protect and manage the foundation of your POS System
 - Building on over a decade of BIOS security leadership, HP BIOSphere Gen6 offers an ecosystem of protections to help defend your system, including automated protections, customizable safeguards, and easy manageability
- HP Secure Erase¹
- Device Guard Enablement

Additional features of the HP BIOS Features

Power-On password

Software

- HP Privacy Settings
- HP Setup Integrated 00BE
- HP Easy Clean²
- HP Notifications
- myHP

Manageability Features

- HP Driver Packs
- HP Manageability Integration Kit³
- HP Image Assistant
- HP Smart Support⁴

Notes:

- 1. For the methods outlined in the National Institute of Standards and Technology Special Publication 800-88 "Clear" sanitation method. HP Secure Erase does not support platforms with Intel® Optane™.
- 2. HP Easy Clean requires Windows and will disable the keyboard, display and touchpad only. Ports are not disabled.
- 3. HP Manageability Integration Kit can be downloaded from http://www.hp.com/go/clientmanagement.
- 4. HP Smart Support is available to commercial customers through your HP Service Representative and HP Factory Configuration Services; or it can be downloaded at: http://www.hp.com/smart-support. HP Smart Support automatically collects the telemetry necessary upon initial boot of the product to deliver device-level configuration data and health insights.

Security Management

- HP BIOSphere Gen 6¹
- HP Client Security Manager Gen7⁶
- HP Multi-Factor Authenticate -
- HP SpareKey -
- HP Sure Start⁶
- HP Sure Run⁴ -
- HP Sure Recover⁴-Recover quickly and minimize downtime
 - Driven by the HP Endpoint Security Controller, HP Sure Recover enables users to reimage their systems quickly and securely using only a network connection – no IT intervention needed.

Other Security Features

- HP Engage One AiO System Biometric Fingerprint Reader (optional)
- · Bolt to counter mechanism



Features

- VESA mounting
- Keyed Cable Lock
- Trusted Platform Module TPM 2.0
- Drive lock
- USB enable/disable (via BIOS)
- Power-on password (via BIOS)
- Setup password (via BIOS)
- Tamper Resistant Screw affixed on stand of the system unit, used to secure display head to stand without Quick Released
- HP vPRO Support

Notes:

- 1. HP BIOSphere Gen6 features may vary depending on the platform and configuration.
- 2. HP Secure Erase for the methods outlined in the National Institute of Standards and Technology Special Publication 800-88 "Clear" sanitation
- agent is shipped turned off, and will be activated when customers activate a purchased subscription. Subscriptions can be
 purchased for terms ranging multiple years. Service is limited, check with Absolute for availability outside the U.S. The
 Absolute Recovery Guarantee is a limited warranty. Certain conditions apply. For full details visit:
 http://www.absolute.com/company/legal/agreements/computrace- agreement.
 Data Delete is an optional service
 provided by Absolute Software. If utilized, the Recovery Guarantee is null and void. In order to use the Data
- 4. HP Sure Click, Sure Run, Sure Recover & Sure Sense is supported on Win 10 Pro & Win 10 IoT Enterprise 2019 LTSC; but not on Win 10 IoT Enterprise 2016 LTSB.
- 5. HP Client Security Manager Gen7 requires Windows
- 6. HP Sure Start Gen6 is available on select HP PCs.

PROCESSORS

- Intel® Celeron® G5900E with Intel® UHD Graphics 610 (3.2 GHz base frequency, 2 MB L3 cache, 2 cores)
- Intel® Pentium® Gold G6400E with Intel® UHD Graphics 610 (3.8 GHz base frequency, 4 MB L3 cache, 2 cores)
- Intel® Core™ i3-10100E with Intel® UHD Graphics 630 (3.2 GHz base frequency, up to 3.8 GHz with Intel® Turbo Boost Technology, 6 MB L3 cache, 4 cores) ²
- Intel® Core™ i5-10500E with Intel® UHD Graphics 630 (3.1 GHz base frequency, up to 4.2 GHz with Intel® Turbo Boost Technology, 12 MB L3 cache, 6 cores), supports Intel® vPro® Technology 3
- Intel® Core™ i7-10700E with Intel® UHD Graphics 630 (2.9 GHz base frequency, up to 4.5 GHz with Intel® Turbo Boost Technology, 16 MB L3 cache, 8 cores), supports Intel® vPro® Technology 3
- Intel® Core™ i9-10900E with Intel® UHD Graphics 630 (2.8 GHz base frequency, up to 4.7 GHz with Intel® Turbo Boost Technology, 20 MB L3 cache, 10 cores), supports Intel® vPro® Technology 3

PROCESSORS FAMILY

10th Gen 65W Intel Core™ processors

NOTES:

- Multi-core is designed to improve performance of certain software products. Not all customers or software applications
 will necessarily benefit from use of this technology. Performance and clock frequency will vary depending on application
 workload and your hardware and software configurations. Intel's numbering, branding and/or naming is not a mea
 configuration surement of higher performance.
- 2. Intel® Turbo Boost technology requires a PC with a processor with Intel Turbo Boost capability. Intel Turbo Boost performance varies

depending on hardware, software and overall system. See http://www.intel.com/technology/turboboost for more information.



HP Engage One Pro All-In-One system

QuickSpecs

Features

3. For full Intel® vPro® functionality, Windows 10 Pro 64 bit, a vPro supported processor, vPro enabled chipset, vPro enabled wired LAN and/or WLAN card and TPM 2.0 are required. Some functionality requires additional 3rd party software in order to run. See http://intel.com/vpro



Technical Specifications

INTEL® 10th GENERATION CORE™ vPRO® PROCESSORS

Intel® Core™ i5-10500E with Intel® UHD Graphics 630 (3.1 GHz base frequency, up to 4.2 GHz with Intel® Turbo Boost Technology, 12 MB L3 cache, 6 cores), supports Intel® vPro® Technology

Intel® Core™ i7-10700E with Intel® UHD Graphics 630 (2.9 GHz base frequency, up to 4.5 GHz with Intel® Turbo Boost Technology, 16 MB L3 cache, 8 cores), supports Intel® vPro® Technology

Intel® Core™ i9-10900E with Intel® UHD Graphics 630 (2.8 GHz base frequency, up to 4.7 GHz with Intel® Turbo Boost Technology, 20 MB L3 cache, 10 cores), supports Intel® vPro® Technology 3

The HP Engage One Pro AiO System Retail System features this technology and includes processors that are part of the Intel® Stable Image. Platform Program (SIPP) designed to ensure the stability promise inherent in the value proposition of the HP Engage One Pro AiO System Retail System.

Intel® Advanced Management Technology (AMT) v11.6+

An advanced set of remote management features and functionality which provides network administrators the latest and most effective tools to remotely discover, heal, and protect networked client systems regardless of the system's health or power state.

- AMT 11.6+ includes the following advanced management function
- Power Management (on, off, reset
- Hardware Inventory (includes BIOS and firmware revisions
- Hardware Alerting
- Agent Presence
- System Defense Filters
- SOL/USBR
- Cisco NAC/SDN Support
- ME Wake-on-LAN DASH 1.1 compliance
- IPv6 Support
- Fast Call for Help a client inside or outside the firewall may initiate a call for help via BIOS screen, periodic connections, or alert triggered connection
- Remote Scheduled Maintenance pre-schedule when the PC connects to the IT or service provider console for maintenance. Remote PCs can get required patches, be inventoried, etc. by connecting to their IT console or Service Provider when it's convenient
- Remote Alerts automatically alert IT or service provider if issues arise
- Access Monitor Provides oversight into Intel® AMT actions to support security requirements
- PC Alarm Clock
- Microsoft NAP Support
- · Host-based set-up and configuration
- Management Engine (ME) firmware roll back
- Wireless AMT functionality on Desktop (WoDT)
- Enhanced KVM resolution

*Some functionality of this technology, such as Intel Active management technology and Intel Virtualization technology, requires additional 3rd party software in order to run. Availability of future "virtual appliances" applications for Intel vPro™ technology is dependent on 3rd party software providers. Compatibility with future "virtual appliances" is yet to be determined.

** Intel® Active Management Technology requires an Intel® AMT-enabled chipset, network hardware and software, as well as connection with a power source and a corporate network connection. Setup requires configuration by the purchaser and may require scripting with the management console or further integration into existing security frameworks to enable certain functionality. It may also require modifications of implementation of new business processes.



Technical Specifications

OPERATOR DISPLAY*

15.6" Diagonal Wide Aspect, Projective Capacitive, Anti-glare, Anti-smudge, IPS Display

Touch Technology Projected Capacitive Touchscreen

Resolution 1920 x 1080

Aspect Ratio 16:9 Max Color 16.2M

Brightness Typical 400 Nits*
Contrast Ratio Typical 800:1

Pixel Pitch 0.17925 x 0.17925mm

Viewing Angle Horizontal 178°, Vertical 178°

Response rate 25ms (Typical On / Off)

Backlight LED

Operating Temperature range 0 to 50°C (+ 50°C as panel surface temperature)

19.5" Diagonal Wide Aspect, Projective Capacitive, Anti-glare, Anti-smudge, UWVA, IPS Display

Touch Technology Projected Capacitive Touchscreen

Resolution 1920 x 1080

Aspect Ratio 16:9
Max Color 16.7M

 Brightness
 Typical 450 Nits*

 Contrast Ratio
 Typical 2000:1

 Pixel Pitch
 0.2265 x 0.2210mm

Viewing Angle Horizontal 170°, Vertical 170°
Response rate 25ms (Typical On / Off)

Backlight LED

Operating Temperature range 0 to 50°C (+ 50°C as panel surface temperature)

23.8" Diagonal Wide Aspect, Projective Capacitive, Anti-glare, Anti-smudge, IPS Display

Touch Technology Projected Capacitive Touchscreen

Resolution 1920 x 1080

Aspect Ratio 16:9 **Max Color** 16.7M

Brightness Typical 625 Nits*

Contrast Ratio 1000:1

Pixel Pitch 274.5 um x 2274.5 um

Viewing AngleHorizontal 178°, Vertical 178°Response rate14ms (Typical On / Off)

Backlight LED

Operating Temperature range 0 to 50°C (+ 50°C as panel surface temperature)

*NOTE: Nits is the measure of the typical brightness of the panel as specified, prior to anti-glare coating

*NOTES:

Portrait Display. With a Portrait Head Unit, the pre-OS environment will be displayed 90° in Landscape.

Once the Windows OS loads, then the display will show Portrait.

*All specifications represent the typical specifications provided by HP's component manufacturers; actual performance may vary either higher or lower.



Technical Specifications-Graphics

Intel® HD Graphics (integrated)

Integrated Graphics

Intel® UHD Graphics 630 (integrated on 10th gen Core i9/i7/i5/i3 Intel® UHD Graphics 610 (integrated on 10th gen Pentium® G6400E, Celeron® G5900E)

DisplayPort

DisplayPort over the optional USB-C® module

Memory

The actual amount of maximum graphics memory can be >4GB. System memory is allocated for graphics as needed using Intel's Dynamic Video Memory Technology (DVMT), to provide an optimal balance between graphics and system memory use.

Maximum Graphic Memory

Windows 10 > 6 GB

Maximum Color Depth

64bits/pixel

10th Generation Intel® Core™ processors:

- Next Generation Intel® Clear Video Technology HD Support is a collection of video playback and enhancement features that improve the end user's viewing experience
 - o Encode/transcode HD content
 - o Playback of high-definition content including Blu-ray Disc
 - o Superior image quality with sharper, more colorful images

Graphics/Video API Support

- DirectX Video Acceleration (DXVA) support for accelerating video processing o Full AVC/VC1/MPEG2/HEVC HW Decode
- Advanced Scheduler 2.0, 1.0
- Windows 10, Linux OS Support
- DirectX 12.1
- OpenGL 4.4
- Open CL 1.2 (Intel® HD Graphics 630)
- Open CL 1.2/2.0 (Intel® HD Graphics 610)

NOTE: the actual amount of maximum graphics memory can be less than the amounts listed above depending upon your computer's configuration.

Supported Display Resolutions and Refresh Rates

Note: Other resolutions may be available but are not recommended as they may not have been tested and qualified by HP

| Resolution | Refresh Rate |
|------------|-----------------|
| 640x480 | 60Hz640x48067Hz |
| 640x480 | 72Hz |
| 640x480 | 75Hz |
| 720x400 | 70Hz |
| 800x600 | 60Hz |
| 800x600 | 75Hz |



Technical Specifications-Graphics

| 1024x768 | 60Hz |
|-----------|--------------------|
| 1024x768 | 75Hz |
| 1280x960 | 60Hz |
| 1280x720 | 60Hz |
| 1280x1024 | 60Hz |
| 1280x1024 | 75Hz |
| 1440x900 | 60Hz |
| 1440x900 | 75Hz |
| 1680x1050 | 60Hz |
| 1920x1080 | 60Hz |
| 3440x1440 | 60Hz 3440x144030Hz |
| 2048x1536 | 60Hz |
| 4096x2160 | 60Hz |
| 4096x2160 | 60Hz |



Technical Specifications-Memory

MEMORY

Туре

DDR4-2666 SDRA Transfer rates up to 2666 MT/s

Maximum

64 GB

of Slots

2 SODIMM

Memory Upgrades

- 4GB (1x4GB) DDR4 2666 SODIMM Memory
- 8GB (1x8GB) DDR4 2666 SODIMM Memory
- 16GB (2x8GB) DDR4 2666 SODIMM Memory
- 16GB (1x16GB) DDR4 2666 SODIMM Memory
- 32GB (2x16GB) DDR4 2666 SODIMM Memory
- 32GB (1x32GB) DDR4 3200 SODIMM Memory
- 64GB (2x32GB) DDR4 3200 SODIMM Memory

NOTE: Memory speed 2666 and 2933 MT/s can be achieved via two SODIMMs per channel (2DPC) when populated with the same part number.

System Memory Support

The HP Engage One Pro AiO System Retail System supports DDR4 protocols with two independent, 64-bit wide channels each accessing one or two SoDIMMs.

- Two channels of non-ECC DDR4 unbuffered small outline dual in-line memory modules (SO-DIMM) with a maximum of one DIMMs per channel
- Single-channel and dual-channel memory organization modes Data burst length of eight for all memory organization modes
- Memory data transfer rates of up to 2400 MT/s; actual supported data transfer rate determined by the configured processor.
 - 64-bit wide channels
 - DDR4 system memory I/O voltage of 1.2V
 - Theoretical maximum memory bandwidth of:
 - 21.3 GB/s in dual-channel mode assuming 1333 MT/s
 - 25.6 GB/s in dual-channel mode assuming 1600 MT/s
 - 34.0 GB/s in dual-channel mode assuming 2133 MT/s
 - 38.4 GB/s in dual-channel mode assuming 2400 MT/s

Key Benefits of DDR4 Memory:

- Dual channel configuration HP Engage One Pro AiO System features motherboards designed with two memory channels instead of a single channel.
- Reduce system latencies and significantly improve your system performance with dual channel memory configurations by utilizing the theoretical bandwidth of two memory modules instead of one.
- Expect fast start-up times with reduced delays during routine operations and system maintenance functions. Meet everyday workloads head on and run more programs simultaneously. Easily toggle back and forth between several open applications with noticeable speed.

Notes

For systems configured with more than 3 GB of memory and a 32-bit operating system, all memory may not be available due to system resource requirements. Addressing memory above 4 GB requires a 64-bit operating system. Memory modules support data transfer rates up to 2400 MT/s; actual data rate is determined by the system's configured processor. See processor specifications for supported memory data rate.

CAUTION: You must shut down the Retail System and disconnect the power cord before adding or removing memory modules. Regardless of the power-on state, voltage is always supplied to the memory modules as long as the Retail System is plugged in to an active AC outlet. Adding or removing memory modules while voltage is present may cause irreparable damage to the memory modules or system board.



HP Engage One Pro All-In-One system

QuickSpecs

Technical Specifications-Memory



Technical Specifications-Storage

SOLID STATE STORAGE

Drive Bays: (2) M.2 PCle x4 2280/2230 Combo (for storage)

PCIe NMVe Solid State Drives (SSD)¹

- 128GB 2280 PCIe-3x2 TLC Solid State Drive
- 256GB M.2 2280 PCIe NVMe SED OPAL2 TLC Solid State Drive
- 256GB M.2 2280 PCIe NVMe TLC Solid State Drive
- 256GB PCIe Value TLC M.2 Solid State Drive
- 512GB M.2 2280 PCIe NVMe TLC Solid State Drive
- 1TB 2280 PCIe-3x4 NVMe TLC Solid State Drive

Storage accelerator

NVMe RAID 1

Notes:

1. Storage DriveLock does not work with Self-Encrypting or Optane based storage

128 GB M.2 2280 PCIe NVMe Three Layer Cell SSD

Unformatted Capacity128GBInterfacePCIe Gen 3Form FactorM.2Height2.38mmWidth22mmLength80mmWeight<10g</th>

Maximum Sequential ReadUp to 2800MB/sMaximum Sequential WriteUp to 600MB/sLogical Blocks250,069,680

Operating Temperature0° to 70°C (32° to 158°F) [ambient temp]

Features APST; ASPM L1.2; NVME spec 1.2

NOTE: For hard drives and solid state drives, GB = 1 billion bytes. TB = 1 trillion bytes. Actual formatted capacity is less. Up to 36 GB (for Windows 10) of system disk is reserved for the system recovery software.

256 GB M.2 2280 PCIe NVMe Three Layer Cell SSD

Unformatted Capacity256GBInterfacePCle Gen 3Form FactorM.2Height2.38mmWidth22mmLength80mmWeight<10q</th>

Maximum Sequential ReadUp to 2700MB/sMaximum Sequential WriteUp to1000MB/sLogical Blocks500,118,192

Operating Temperature 0° to 70°C (32° to 158°F) [ambient temp]



Technical Specifications-Storage

Features APST; ASPM L1.2; NVME spec 1.2

NOTE: For hard drives and solid state drives, GB = 1 billion bytes. TB = 1 trillion bytes. Actual formatted capacity is less. Up to 36 GB (for Windows 10) of system disk is reserved for the system recovery software.

512 GB M.2 2280 PCIe NVMe Three Layer Cell SSD

Unformatted Capacity512GBInterfacePCle Gen 3Form FactorM.2Height2.38mmWidth22mmLength80mmWeight<10g</th>

Maximum Sequential ReadUp to 2900MB/sMaximum Sequential WriteUp to1100MB/sLogical Blocks1,000,215,216

Operating Temperature 0° to 70°C (32° to 158°F) [ambient temp]

Features APST; ASPM L1.2; NVME spec 1.2

NOTE: For hard drives and solid state drives, GB = 1 billion bytes. TB = 1 trillion bytes. Actual formatted capacity is less. Up to 36 GB (for Windows 10) of system disk is reserved for the system recovery software.

1TB M.2 2280 PCIe NVMe Three Layer Cell SSD

Unformatted Capacity 1TB

Interface PCle Gen 3

Form Factor M.2
Height 2.38mm
Width 22mm
Length 80mm
Weight <10g

Maximum Sequential ReadUp to 3480MB/sMaximum Sequential WriteUp to3037MB/sLogical Blocks2,000,409,264

Operating Temperature 0° to 70°C (32° to 158°F) [ambient temp]

Features APST: ASPM L1.2; NVME spec 1.2

NOTE: For hard drives and solid state drives, GB = 1 billion bytes. TB = 1 trillion bytes. Actual formatted capacity is less. Up to 36 GB (for Windows 10) of system disk is reserved for the system recovery software.

1TB M.2 2280 PCIe NVMe Three Layer Cell SSD

Unformatted Capacity 1TB



Technical Specifications-Storage

InterfacePCle Gen 3Form FactorM.2Height2.38mmWidth22mmLength80mmWeight<10g</th>

Maximum Sequential ReadUp to 3480MB/sMaximum Sequential WriteUp to 3037MB/sLogical Blocks2,000,409,264

Operating Temperature 0° to 70°C (32° to 158°F) [ambient temp]

Features APST; ASPM L1.2; NVME spec 1.2

NOTE: For hard drives and solid state drives, GB = 1 billion bytes. TB = 1 trillion bytes. Actual formatted capacity is less. Up to 36 GB (for Windows 10) of system disk is reserved for the system recovery software.

256GB M.2 2280 PCIe NVMe Self Encrypted OPAL2 Three Layer Cell SSD

Unformatted Capacity 256GB

Interface PCIe Gen 3

Form Factor M.2
Height 2.38mm
Width 22mm
Length 80mm
Weight <10g

Maximum Sequential ReadUp to 2700MB/sMaximum Sequential WriteUp to 1000MB/sLogical Blocks500,118,192

Operating Temperature 0° to 70°C (32° to 158°F) [ambient temp]

Features APST; ASPM L1.2; NVME spec 1.2

NOTE: For hard drives and solid state drives, GB = 1 billion bytes. TB = 1 trillion bytes. Actual formatted capacity is less. Up to 36 GB (for Windows 10) of system disk is reserved for the system recovery software.

256GB Intel® PCIe® NVMe™ QLC + 32GB Intel® Optane™

Unformatted Capacity256GBInterfacePCle Gen 3Form FactorM.2Height2.38mmWidth22mmLength80mmWeight<10q</th>

Maximum Sequential Read Up to 1450MB/s



Technical Specifications-Storage

Maximum Sequential WriteUp to 500MB/sLogical Blocks500,118,192

Operating Temperature 0° to 70°C (32° to 158°F) [ambient temp]

Features TRIM; ASPM L1.2

NOTE: For hard drives and solid state drives, GB = 1 billion bytes. TB = 1 trillion bytes. Actual formatted capacity is less. Up to 36 GB (for Windows 10) of system disk is reserved for the system recovery software.

512GB Intel® PCIe® NVMe™ QLC + 32GB Intel® Optane™

Unformatted Capacity512GBInterfacePCle Gen 3

Form Factor M.2
Height 2.38mm
Width 22mm
Length 80mm
Weight <10g

Maximum Sequential ReadUp to 2400MB/sMaximum Sequential WriteUp to 1300MB/sLogical Blocks1,000,215,215

Operating Temperature 0° to 70°C (32° to 158°F) [ambient temp]

Features TRIM; ASPM L1.2

NOTE: For hard drives and solid state drives, GB = 1 billion bytes. TB = 1 trillion bytes. Actual formatted capacity is less. Up to 36 GB (for Windows 10) of system disk is reserved for the system recovery software.

1TB 2280 PCIe-3x4 NVMe TLC Solid State Drive

Unformatted Capacity 1TB

Interface PCIe Gen 3

Form Factor M.2
Height 2.38mm
Width 22mm
Length 80mm
Weight <10g

Maximum Sequential ReadUp to 3480MB/sMaximum Sequential WriteUp to 3037MB/sLogical Blocks2,000,409,264

Operating Temperature 0° to 70°C (32° to 158°F) [ambient temp]

NOTE: For hard drives and solid state drives, GB = 1 billion bytes. TB = 1 trillion bytes. Actual formatted capacity is less. Up to 36 GB (for Windows 10) of system disk is reserved for the system recovery software.



Technical Specifications – Networking and Communications

Networking/Communications

Ethernet (RJ-45)

Intel® I219-LM Gigabit Network Connection LOM (standard)

Wireless

- Intel® Wi-Fi 6 AX201 + BT5 (802.11AX 2x2 vPro, supporting gigabit data rate)*, **
- Intel® Wi-Fi 6 AX201 + BT5 (802.11AX 2x2 non-vPro, supporting gigabit data rate)*, **
- Realtek RTL8822CE 802.11ac 2x2 Wi-Fi® + BT5***

Notes:

NIC Fundamentals:

By default, the HP BIOS set the HUB WOL setting to disabled state, which will not allow wake signal from the USB bus to initiate a wake event. On Engage One Plus, the Embedded Lan Controller is enabled by default and is what HP recommend using as the primary nic for WOL capability as seen in the BIOS F10 menu If customer has a reason to use the HUB NIC and wants to wake the system from that NIC. They must enable wake events for the HUB to get the functionality.

*Wireless access point and Internet service required and not included. Availability of public wireless access points limited.

*Wireless access point and Internet service required and not included. Availability of public wireless access points limited. The specifications for the 802.11ax WLAN are draft specifications and are not final. If the final specifications differ from the draft specifications, it may affect the ability of the PC to communicate with 802.11ax WLAN devices. Wi-Fi 6 requires a wireless router, sold separately, that supports 802.11ax (Wi-Fi 6). Only available in countries where 802.11ax is supported.

** Wi-Fi 5 is designed to support gigabit data rate when transferring files between two devices connected to the same router. Requires a wireless router, sold separately, that supports 80MHz and higher channels.

***Wireless access point and internet service required and sold separately. Availability of public wireless access points limited. Wi-Fi 5 (802.11 ac) is backwards compatible with prior 802.11 specs.

| Intel® i219LM 10/100/1000 Integrated NIC | | |
|--|--|--|
| Connector | RJ-45 | |
| System Interface | PCI (Intel proprietary) + SMBus | |
| Data rates supported | 10 Mbit/s operation (10BASE-T; IEEE 802.3i; IEEE 802.3 clauses 13-14) 100 Mbit/s operation (100BASE-TX; IEEE 802.3u; IEEE 802.3 clauses 21-30) 1000 Mbit/s operation (1000BASE-T; IEEE 802.3ab; IEEE 8023 clauses 40) Auto-Negotiation (Automatic Speed Selection) Full Duplex Operation at all Speeds, Half Duplex operation at 10 and 100 Mbit/s | |
| IEEE Compliance | IEEE 802.1p QoS (Quality of Service) Support IEEE 802.1q VLAN support IEEE 802.3x Flow Control (IEEE 802.3 clauses 31-32; configurable) IEEE 802.3az EEE (Energy Efficient Ethernet) | |
| Performance | TCP/IP/UDP Checksum Offload (configurable) Protocol Offload (ARP & NS) Large send offload and Giant send offload Receiving Side Scaling(Hash Mode Only) Jumbo Frame 9K | |



| Power consumption | Cable Disconnetion: 25mW 100Mbps Full Run: 450mW 1000bp Full Run: 1000mW WoL Enable(S3/S4/S5): 50mW WoL Disable(S3/S4/S5): 25mW | |
|-----------------------------|---|--|
| Power Management | ACPI compliant – multiple power modes Situation-sensitive features reduce power consumption Advanced link down power saving for reducing link down power consumption | |
| Management Interface | Auto MDI/MDIX Crossover cable detection | |
| IT Manageability | Wake-on-LAN from modem standby or sleep state (Magic Packet and Microsoft Wake-Up Frame); Wake-on-LAN from off (Magic Packet only) PXE 2.1 Remote Boot Statistics Gathering (SNMP MIB II, Ethernet-like MIB, Ethernet MIB (802.3x, clause 30)) Comprehensive diagnostic and configuration software suite Virtual Cable Doctor for Ethernet cable status | |
| Security & Manageability | Intel® vPro™ support with appropriate Intel® chipset components | |
| Intel Wi-Fi 6 AX201 + RT5 (| 802.11ax 2x2, vPro, supporting gigabit file transfer speeds) vPro | |
| Wireless LAN Standards | IEEE 802.11a IEEE 802.11b IEEE 802.11g IEEE 802.11n IEEE 802.11ac IEEE 802.11d IEEE 802.11d IEEE 802.11t IEEE 802.11t IEEE 802.11h IEEE 802.11h IEEE 802.11i IEEE 802.11k IEEE 802.11r IEEE 802.11v | |
| Interoperability | Features Wi-Fi 6 technology | |
| Frequency Band | 802.11b/g/n/ax • 2.402 – 2.482 GHz 802.11ª/n/ac/ax • 4.9 – 4.95 GHz (Japan) • 5.15 – 5.25 GHz • 5.25 – 5.35 GHz • 5.47 – 5.725 GHz | |
| Data Rates | • 802.11b: 1, 2, 5.5, 11 Mbps • 802.11g: 6, 9, 12, 18, 24, 36, 48, 54 Mbps • 802.11a: 6, 9, 12, 18, 24, 36, 48, 54 Mbps • 802.11n: MCS 0 ~ MCS 15, (20MHz, and 40MHz) • 802.11ac: MCS0 ~ MCS9, (1SS, and 2SS) (20MHz, 40MHz, ,80MHz & 160MHz) • 802.11ax: MCS0 ~ MCS11, (1SS and 2SS) (20MHz, 40MHz, ,80MHz & 160MHz) | |



| Modulation | Direct Sequence Spread Spectrum OFDM, BPSK, QPSK, CCK, 16-QAM, 64-QAM, 256-QAM, 1024QAM | | |
|-----------------------------------|--|--|--|
| Security ³ | IEEE compliant 64 / 128 bit WEP encryption for a/b/g mode only AES-CCMP: 128 bit in hardware 802.1x authentication WPA, WPA2: 802.1x. WPA-PSK, WPA2-PSK, TKIP, and AES. WPA2 certification IEEE 802.11i WAPI | | |
| Network Architecture Models | Ad-hoc (Peer to Peer) Infrastructure (Access Point Required) | | |
| Roaming | IEEE 802.11 compliant roaming between access points | | |
| Output Power ² | 802.11b: +18.5dBm minimum 802.11g: +17.5dBm minimum 802.11^a: +18.5dBm minimum 802.11n HT20(2.4GHz): +15.5dBm minimum 802.11n HT40(2.4GHz): +14.5dBm minimum 802.11n HT20(5GHz): +15.5dBm minimum 802.11n HT40(5GHz): +14.5dBm minimum | | |
| | 802.11ac VHT80(5GHz): +11.5dBm minimum 802.11ac VHT160(5GHz): +11.5dBm minimum 802.11ax HT40(2.4GHz): +10dBm minimum 802.11ax VHT160(5GHz): +10dBm minimum | | |
| Power Consumption | Transmit mode: 2.0 W Receive mode: 1.6 W Idle mode (PSP) 180 mW (WLAN Associated) Idle mode: 50 mW (WLAN unassociated) Connected Standby: 10mW Radio disabled: 8 mW | | |
| Power Management | ACPI and PCI Express compliant power management 802.11 compliant power saving mode | | |
| Receiver Sensitivity ³ | •802.11b, 1Mbps: -93.5dBm 30áximum •802.11b, 11Mbps: -84dBm 30áximum • 802.11a/g, 6Mbps: -86dBm maximum • 802.11a/g, 54Mbps: -72dBm maximum • 802.11n, MCS07: -67dBm maximum • 802.11n, MCS15: -64dBm maximum • 802.11ac, MCS0: -84dBm maximum • 802.11ac, MCS0: -59dBm maximum • 802.11ax, MCS11(HT40): -59dBm maximum •802.11ax, MCS11(VHT160): -58.5dBm maximum | | |
| Antenna type | High efficiency antenna with spatial diversity, mounted in the display enclosure Two embedded dual band 2.4/5 GHz antennas are provided to the card to support WLAN MIMO communications and Bluetooth communications | | |
| Form Factor | PCI-Express M.2 MiniCard with CNVi Interface | | |
| Dimensions | 1. Type 2230 : 2.3 x 22.0 x 30.0 mm 2. Type 1216: 1.67 x 12.0 x 16.0 mm | | |
| Weight | 1. Type 2230 : 2.8g 2. Type 126: 1.3g | | |
| Operating Voltage | 3.3v +/- 9% | | |



| Temperature | Operating | 14° to 158° F (–10° to 70° C) | |
|--|--|---|--|
| | Non-operating | –40° to 176° F (–40° to 80° C) | |
| Humidity | Operating | 10% to 90% (non-condensing) | |
| | Non-operating | 5% to 95% (non-condensing) | |
| Altitude | Operating | 0 to 10,000 ft (3,048 m) | |
| | Non-operating | 0 to 50,000 ft (15,240 m) | |
| LED Activity | | o OFF; LED White – Radio ON | |
| HP Integrated Module with Bluetoo | th ^a 4.0/4.1/4.2/5.0 | /5.1 Wireless Technology | |
| Bluetooth ^a Specification | 4.0/4.1/4.2/5.0/5.1 Compliant | | |
| Frequency Band | 2402 to 2480 MHz | | |
| Number of Available Channels | Legacy : 0~79 (1 MHz/CH) BLE : 0~39 (2 MHz/CH) | | |
| Data Rates and Throughput | Legacy : 3 Mbps data rate; throughput up to 2.17 Mbps | | |
| | BLE: 1 Mbps data | rate; throughput up to 0.2 Mbps | |
| | Legacy : Synchron | ous Connection Oriented links up to 3, 64 kbps, voice channels. | |
| | Legacy : Asynchro | nous Connection Less links 2178.1 kbps/177.1 kbps asymmetric (3-DH5) netric (3-EV5) | |
| Transmit Power | The Bluetoothâ component shall operate as a Class II Bluetoothâ device with a maximum transmit power of +9.5 dBm for BR and EDR. | | |
| Power Consumption | Peak (Tx) 330 mW Peak (Rx) 230 mW Selective Suspend 17 mW | | |
| Bluetooth ^a Software Supported Link Topology | Microsoft Window | s Bluetoothâ Software | |
| Power Management | Microsoft Windows ACPI, and USB Bus Support | | |
| Certifications | FCC (47 CFR) Part 15C, Section 15.247 & 15.249 | | |
| Power Management Certifications | ETS 300 328, ETS Low Voltage Direc | 300 826 tive IEC950 UL, CSA, and CE Mark | |
| Bluetooth Profiles Supported | BT4.1-ESR 5/6/7 Compliance LE Link Layer Ping LE Dual Mode LE Link Layer LE Low Duty Cycle Directed Advertising LE L2CAP Connection Oriented Channels Train Nudging & Interlaced Scan BT4.2 ESR08 Compliance LE Secure Connection- Basic/Full LE Privacy 1.2 –Link Layer Privacy LE Privacy 1.2 –Extended Scanner Filter Policies LE Data Packet Length Extension FAX Profile (FAX) Basic Imaging Profile (BIP)2 Headset Profile (HSP) Hands Free Profile (HFP) Advanced Audio Distribution Profile (A2DP) | | |
| Security & Manageability | Intel® vPro™ supp | ort with appropriate Intel® chipset components | |



| Wireless LAN Standards | IEEE 802.11a | |
|-----------------------------|--|--|
| Wii Cless Laif Stailuai US | IEEE 802.11b | |
| | IEEE 802.11g | |
| | IEEE 802.11n | |
| | IEEE 802.11ac | |
| | IEEE 802.11ax | |
| | IEEE 802.11d | |
| | IEEE 802.11e | |
| | IEEE 802.11h | |
| | IEEE 802.11i | |
| | IEEE 802.11k | |
| | IEEE 802.11r | |
| | IEEE 802.11v | |
| Interoperability | Features Wi-Fi 6 technology | |
| Frequency Band | 802.11b/g/n/ax | |
| riequency band | • 2.402 – 2.482 GHz | |
| | 802.11 ² /n/ac/ax | |
| | • 4.9 – 4.95 GHz (Japan) | |
| | • 5.15 – 5.25 GHz | |
| | • 5.25 – 5.35 GHz | |
| | • 5.47 – 5.725 GHz | |
| | • 5.825 – 5.850 GHz | |
| Data Rates | • 802.11b: 1, 2, 5.5, 11 Mbps | |
| Data Nates | • 802.11g: 6, 9, 12, 18, 24, 36, 48, 54 Mbps | |
| | • 802.11a: 6, 9, 12, 18, 24, 36, 48, 54 Mbps | |
| | • 802.11n: MCS 0 ~ MCS 15, (20MHz, and 40MHz) | |
| | • 802.11ac : MCS0 ~ MCS9, (1SS, and 2SS) (20MHz, 40MHz, ,80MHz & 160MHz) | |
| | • 802.11ax : MCS0 ~ MCS11, (1SS and 2SS) (20MHz, 40MHz, ,80MHz & 160MHz) | |
| Modulation | Direct Sequence Spread Spectrum | |
| -iouutution | OFDM, BPSK, QPSK, CCK, 16-QAM, 64-QAM, 256-QAM, 1024QAM | |
| | 5. 5. 1, 5. 5.1, Q. 5.1, CC11, 10 Q. 11, 10 T Q. 11, 1, 10 T Q. 11, 10 T Q. 11 | |
| Security3 | IEEE compliant 64 / 128 bit WEP encryption for a/b/g mode only | |
| occurrey 5 | AES-CCMP: 128 bit in hardware | |
| | 802.1x authentication | |
| | WPA, WPA2: 802.1x. WPA-PSK, WPA2-PSK, TKIP, and AES. | |
| | WPA2 certification | |
| | • IEEE 802.11i | |
| | • WAPI | |
| Network Architecture Models | Ad-hoc (Peer to Peer) | |
| | Infrastructure (Access Point Required) | |
| | | |
| Roaming | IEEE 802.11 compliant roaming between access points | |
| - | | |
| | | |
| Output Power2 | • 802.11b: +18.5dBm minimum | |
| - | • 802.11g : +17.5dBm minimum | |
| | • 802.11 ^a : +18.5dBm minimum | |
| | • 802.11n HT20(2.4GHz) : +15.5dBm minimum | |
| | • 802.11n HT40(2.4GHz) : +14.5dBm minimum | |
| | • 802.11n HT20(5GHz): +15.5dBm minimum | |
| | • 802.11n HT40(5GHz): +14.5dBm minimum | |
| | 802.11ac VHT80(5GHz): +11.5dBm minimum | |
| | 802.11ac VHT160(5GHz): +11.5dBm minimum | |



| | | 40(2.4GHz): +10dBm minimum | | |
|--------------------------------------|--|--|--|--|
| | • 802.11ax VH | T160(5GHz) : +10dBm minimum | | |
| Power Consumption | Transmit mo | | | |
| . one. consumption | Receive mod | | | |
| | | SP) 180 mW (WLAN Associated) | | |
| | <u> </u> |) mW (WLAN unassociated) | | |
| | | tandby 10mW | | |
| | Radio disable | · · · · · · | | |
| Power Management | ACPI and PCI Express | ACPI and PCI Express compliant power management | | |
| - | 802.11 compliant pov | ver saving mode | | |
| Receiver Sensitivity3 | •802.11b, 1Mbps : -93 | 2 EdRm 22 ávimum | | |
| Receiver Sensitivitys | •802.11b, 11Mbps : -8 | | | |
| | | Mbps:-86dBm maximum | | |
| | | 4Mbps : -72dBm maximum | | |
| | | S07 : -67dBm maximum | | |
| | | 507 : -67dBitt (tlaxifidit) S15 : -64dBm maximum | | |
| | | | | |
| | - | CSO: -84dBm maximum | | |
| | | CS9 : -59dBm maximum [40): -59dBm maximum | | |
| | • | | | |
| | | HT160): -58.5dBm maximum | | |
| Antenna type | right efficiency afferin | na with spatial diversity, mounted in the display enclosure | | |
| | | oand 2.4/5 GHz antennas are provided to the card to support WLAN is and Bluetooth communications | | |
| Form Factor | PCI-Express M.2 MiniC | PCI-Express M.2 MiniCard with CNVi Interface | | |
| Dimensions | 1 Type 2230 · 2 3 v 2 | 2.0 v 30.0 mm | | |
| Dilliensions | 1. Type 2230 : 2.3 x 22.0 x 30.0 mm 2. Type 1216: 1.67 x 12.0 x 16.0 mm | | | |
| | | | | |
| Weight | 1. Type 2230 : 2.8g | | | |
| | 2. Type 126: 1.3g | | | |
| Operating Voltage | 3.3v +/- 9% | 3.3v +/- 9% | | |
| Tomporaturo | Operating 14 | 4° to 158° F (–10° to 70° C) | | |
| Temperature | | 4 to 138 F (–10 to 70 C) 40° to 176° F (–40° to 80° C) | | |
| Humidity | | 0% to 90% (non-condensing) | | |
| uity | | % to 95% (non-condensing) | | |
| NI±i±udo | | | | |
| Altitude | | to 10,000 ft (3,048 m) to 50,000 ft (15,240 m) | | |
| LED Activity | | LED Amber – Radio OFF; LED Off – Radio ON | | |
| HP Integrated Module with Blu | | | | |
| | | | | |
| Bluetooth ^a Specification | 4.0/4.1/4.2/5.0/5.1 C | 4.0/4.1/4.2/5.0/5.1 Compliant | | |
| Frequency Band | 2402 to 2480 MHz | 2402 to 2480 MHz | | |
| | | | | |



| Number of Available Channels | Legacy : 0~79 (1 MHz/CH) BLE : 0~39 (2 MHz/CH) |
|--|--|
| Data Rates and Throughput | Legacy : 3 Mbps data rate; throughput up to 2.17 Mbps |
| | BLE : 1 Mbps data rate; throughput up to 0.2 Mbps |
| | Legacy : Synchronous Connection Oriented links up to 3, 64 kbps, voice channels. |
| | Legacy: Asynchronous Connection Less links 2178.1 kbps/177.1 kbps asymmetric (3-DH5) or 864 kbps symmetric (3-EV5) |
| Transmit Power | The Bluetoothâ component shall operate as a Class II Bluetoothâ device with a maximum transmit power of +9.5 dBm for BR and EDR. |
| Power Consumption | Peak (Tx) 330 mW Peak (Rx) 230 mW Selective Suspend 17 mW |
| Bluetooth ^à Software Supported Link Topology | Microsoft Windows Bluetoothâ Software |
| Power Management | Microsoft Windows ACPI, and USB Bus Support |
| Certifications | FCC (47 CFR) Part 15C, Section 15.247 & 15.249 |
| | ETS 300 328, ETS 300 826 |
| | Low Voltage Directive IEC60950 UL, CSA, and CE Mark |
| Bluetooth Profiles Supported | BT4.1-ESR 5/6/7 Compliance LE Link Layer Ping |
| | LE Dual Mode LE Link Layer |
| | LE Low Duty Cycle Directed Advertising |
| | LE L2CAP Connection Oriented Channels Train Nudging & Interlaced Scan BT4.2 ESR08 Compliance |
| | LE Secure Connection- Basic/Full LE Privacy 1.2 –Link Layer Privacy |
| | LE Privacy 1.2 –Extended Scanner Filter Policies LE Data Packet Length Extension |
| | FAX Profile (FAX) |
| | Basic Imaging Profile (BIP)2 Headset Profile (HSP) |
| | Hands Free Profile (HFP) |
| | Advanced Audio Distribution Profile (A2DP) |
| | |
| | |
| | |
| Realtek RTL8822CE 802.11ac 2x2 | |
| | IEEE 802.11a |
| | IEEE 802.11b IEEE 802.11g |
| | IEEE 802.11g |
| | IEEE 802.11ac |
| | IEEE 802.11d |
| | IEEE 802.11e |
| | IEEE 802.11h |
| | IEEE 802.11i |
| | IEEE 802.11k |
| | IEEE 802.11r IEEE 802.11v |
| | Wi-Fi® certified |
| interoperatinty | with Cerunica |



| F D d | 003 111/2/2 | |
|------------------------------|--|--|
| Frequency Band | 802.11b/g/n • 2.402 – 2.482 GHz | |
| | | |
| | 802.11 ² /n/ac | |
| | • 4.9 – 4.95 GHz (Japan) | |
| | • 5.15 – 5.25 GHz | |
| | • 5.25 – 5.35 GHz | |
| | • 5.47 – 5.725 GHz | |
| | • 5.825 – 5.850 GHz | |
| Data Rates | • 802.11b: 1, 2, 5.5, 11 Mbps | |
| | • 802.11g: 6, 9, 12, 18, 24, 36, 48, 54 Mbps | |
| | • 802.11a: 6, 9, 12, 18, 24, 36, 48, 54 Mbps | |
| | • 802.11n: MCS 0 ~ MCS 15, (20MHz, and 40MHz) | |
| | • 802.11ac : MCS0 ~ MCS9, (1SS, and 2SS) (20MHz, 40MHz & 80MHz) | |
| Modulation | Direct Sequence Spread Spectrum | |
| | BPSK, QPSK, CCK, 16-QAM, 64-QAM, 256-QAM | |
| Security ³ | IEEE and WiFi compliant 64 / 128 bit WEP encryption for a/b/g mode only | |
| | AES-CCMP: 128 bit in hardware | |
| | 802.1x authentication | |
| | WPA, WPA2: 802.1x. WPA-PSK, WPA2-PSK, TKIP, and AES. | |
| | WPA2 certification | |
| | • IEEE 802.11i | |
| | • WAPI | |
| Network Architecture Models | Ad-hoc (Peer to Peer) | |
| Network Architecture Pionets | Infrastructure (Access Point Required) | |
| _ | | |
| Roaming | IEEE 802.11 compliant roaming between access points | |
| Output Power ² | • 802.11b: +18.5dBm minimum | |
| | • 802.11g : +17.5dBm minimum | |
| | • 802.11ª: +18.5dBm minimum | |
| | • 802.11n HT20(2.4GHz) : +15.5dBm minimum | |
| | • 802.11n HT40(2.4GHz) : +14.5dBm minimum | |
| | • 802.11n HT20(5GHz) : +15.5dBm minimum | |
| | • 802.11n HT40(5GHz) : +14.5dBm minimum | |
| | • 802.11ac VHT80(5GHz) : +11.5dBm 35áximum | |
| | 802.11ac VHT160(5GHz): +11.5dBm minimum | |
| Power Consumption | Transmit mode :2.0 W | |
| | Receive mode :1.6 W | |
| | Idle mode (PSP) 180 mW (WLAN Associated) | |
| | Idle mode :50 mW (WLAN unassociated) | |
| | Connected Standby/Modern Standby: 10mW | |
| | Radio disabled: 8 mW | |
| Power Management | ACPI and PCI Express compliant power management | |
| | 802.11 compliant power saving mode | |
| | J. J. P. C. P. C. S. | |
| | | |
| Receiver Sensitivity3 | 802.11b, 1Mbps : -93.5dBm 35áximum 802.11b, 11Mbps : -84dBm 35áximum 802.11ª/g, | |
| licector Scholarys | 6Mbps: -86dBm 35áximum 802.11ª/q, 54Mbps: -72dBm 35áximum 802.11n, MCS07: - | |
| | 67dBm 35áximum 802.11n, MCS15 : -64dBm 35áximum 802.11ac, MCS0 : -84dBm 35áximum | |
| | 802.11ac, MCS9 : -59dBm maximum | |
| Antonnoturo | · | |
| Antenna type | High efficiency antenna with spatial diversity, mounted in the display enclosure | |
| | Two embedded dual band 2.4/5 GHz antennas are provided to the card to support WLAN | |
| | MIMO communications and Bluetooth communications | |
| | | |



| Form Factor | PCI-Express M.2 MiniCard with CNVi Interface | |
|---|---|--|
| Dimensions | 1. Type 2230 : 2.3 x 22.0 x 30.0 mm 2. Type 1216: 1.67 x 12.0 x 16.0 mm | |
| | 2. Type 1210. 1.07 x 12.0 x 10.0 mm | |
| Weight | 1. Type 2230 : 2.8g 2. Type 126: 1.3g | |
| Operating Voltage | 3.3v +/- 9% | |
| Temperature | Operating 14° to 158° F (–10° to 70° C) Non-operating –40° to 176° F (–40° to 80° C) | |
| Humidity | Operating 10% to 90% (non-condensing) Non-operating 5% to 95% (non-condensing) | |
| Altitude | Operating 0 to 10,000 ft (3,048 m) Non-operating 0 to 50,000 ft (15,240 m) | |
| LED Activity | LED Amber – Radio OFF; LED OFF – Radio ON | |
| | th ^a 4.0/4.1/4.2/5.0 Wireless Technology | |
| Bluetooth ^a Specification | 4.0/4.1/4.2/5.0 Compliant | |
| Frequency Band Number of Available Channels | 2402 to 2480 MHz Legacy : 0~79 (1 MHz/CH) BLE : 0~39 (2 MHz/CH) | |
| Data Rates and Throughput | Legacy : 3 Mbps data rate; throughput up to 2.17 Mbps | |
| | BLE : 1 Mbps data rate; throughput up to 0.2 Mbps | |
| | Legacy: Synchronous Connection Oriented links up to 3, 64 kbps, voice channels Legacy: Asynchronous Connection Less links 2178.1 kbps/177.1 kbps asymmetric (3-DH5) or 864 kbps symmetric (3-EV5) | |
| Transmit Power | The Bluetoothâ component shall operate as a Class II Bluetoothâ device with a maximum transmit power of +4 dBm for BR and EDR. | |
| Power Consumption | Peak (Tx) 330 mW Peak (Rx) 230 mW Selective Suspend 17 mW | |
| Bluetooth ^à Software Supported Lin Topology | Microsoft Windows Bluetoothâ Software | |
| Power Management | Microsoft Windows ACPI, and USB Bus Support | |
| Certifications | FCC (47 CFR) Part 15C, Section 15.247 & 15.249 | |
| Power Management Certifications | ETS 300 328, ETS 300 826 | |
| | Low Voltage Directive IEC950 UL, CSA, and CE Mark | |



Technical Specifications – Networking and Communications

| BT4.1-ESR 5/6/7 Compliance LE Link Layer Ping LE Dual Mode LE Link Layer LE Low Duty Cycle Directed Advertising LE L2CAP Connection Oriented Channels Train Nudging & Interlaced Scan BT4.2 ESR08 Compliance LE Secure Connection- Basic/Full LE Privacy 1.2 –Link Layer Privacy LE Privacy 1.2 –Extended Scanner Filter Policies LE Data Packet Length Extension FAX Profile (FAX) Basic Imaging Profile (BIP)2 Headset Profile (HSP) Hands Free Profile (HFP) Advanced Audio Distribution Profile (A2DP) |
|--|
| |



Technical Specifications - Audio/Multimedia

High-Definition Audio

Engage One System Audio (Realtek ALC3247-CG)

Type Integrated

HD Stereo Codec High-Definition Audio codec **Internal Speaker Amplifier** 4-channel DAC, 4-channel ADC,

and an integrated stereo Class-D Speaker Amplifier

Sampling1kHz input sine wave; Sampling frequency=48kHz; OdB=1VrmsAnalog AudioYes, independent analog sound inputs (multiple streaming)# of Channels on line-out2 watts per channel output power Stereo (Left & Right channels)

Internal speaker Yes

Microphone Yes, stereo digital microphone input with Realtek proprietary Acoustic Echo

Cancellation (AEC), Beam Forming (BF), and Noise Suppression (NS) technology, significantly

improving voice quality for PC VoIP applications

Maximum Power Output 2W per channel at 5V power supply

Headphone yes

Technical Specifications - Integrated Camera

Optional integrated high-speed USB 2.0 compliant webcam 5MP resolution CMOS image sensor. The module integrates a USB 2.0 controller, color-processing engine and high-quality image to provide up to 30fps at 5MP size in high-speed mode.

Note: The Integrated webcam is a windows Hello Camera and IR is supported on 5MP Camera

| Category | Specification |
|---------------------------|--|
| Module Key Features | 1/5", F2.0, 5MP, webcam for OS with build-in UVC driver |
| | Note: The Integrated webcam is a windows Hello Camera and IR is supported on 5MP Camera |
| | |
| Automatic Image Control | Automatic Exposure Control Automatic White Balance Control Automatic Gain Control |
| | Brightness, Contrast, Gamma, Hue, Saturation, Sharpness, Backlight Compensation, Anti-Flicker, White |
| Image Quality Control | Balance, Image Flip, Night Mode, Digital Zoom, Roll and Exposure Controls. |
| Resolution Support | $4:3 \rightarrow 5Mp \ (2560x1920)$ |
| | $16:9 \rightarrow 5Mp (2560x1440), 1080p (1920x1080)$ |
| | 720p (1280x720), 640x360 |
| Power Saving Support | Suspend, Hibernation |
| On Board Component | White LED Indicator x1 IR LED x1 |
| | Performance |
| Device Name | HP 5MP Camera |
| Brightness Control | -64~64 (0) |
| Contrast Control | 0~64 (32) |
| Hue Control | -40~40 (0) |
| Saturation Control | 0~128 (64) |
| Sharpness Control | 0~5 (0) |
| Gamma Control | 72~500 (100) |
| White Balance | 2800~6500, auto (4000, auto) |
| Backlight | 0~1 (0) |
| Exposure Control | -8~0, auto (-5,Auto) |
| Low light Compensation | Enable, Disable (Enable) |
| Anti-flicker (Power line) | 50Hz, 60Hz (50Hz) |



Technical Specifications – Integrated Camera

Format of Image Output Data

YUY2, MJPG



Technical Specifications – Power

POWER

Power Supply 280Watt Smart PFC Standard Barrel 7.4mm Straight 1.8m C14 SR-S; 89% efficiency (advance hub)

230Watt Smart PFC Slim Barrel 7.4mm Right Angle; 89% efficiency (Column hub & VESA hub)

Operating Voltage Range90V~265VACRated Voltage Range100V~240ACRated Line Frequency50~60HZOperating Line Frequency47~63HZ

Range

Rated Input Current <2.4A RMS/280W, <3.52A/230W

Power Supply Fan N/A

ENERGY STAR® Compliant ENERGY STAR® certified configurations available and EPEAT® registered *

Power Cord Length 1.8m

NOTE: Power supply meets ENERGY STAR® compliance in conjunction with a select range of

processors and modules.

*Energy Star in under testing & in process of certification at the time this document is written

WEIGHTS & DIMENSIONS

NOTE: Weight and dimensions below do not include MSR, Biometric Reader, Webcam, or CFD.

| Head Unit-15.6" | | | |
|--|--------|--------|--|
| | Metric | US | |
| Head Unit-15.6" Dimensions (Landscape) | | | |
| Height [mm/in] | 241.0 | 9.5 | |
| Width [mm/in] | 397.6 | 15.7 | |
| Depth [mm/in] | 26.4 | 1.0 | |
| Volume (Litters/cubic inches) | 2.5 | 154.35 | |
| | | | |
| Head Unit-15.6" Dimensions (Portrait) | | | |
| Height [mm/in] | 241.0 | 9.5 | |
| Width [mm/in] | 397.6 | 15.7 | |
| Depth [mm/in] | 26.4 | 1.0 | |
| Volume (Litters/cubic inches) | 2.5 | 154.35 | |
| Head Unit-15.6" Weight (Landscape) | | | |
| [kg/lb.] | 3.37 | 7.4 | |
| Head Unit-15.6" Weight (Portrait) | | | |
| [kg/lb.] | 3.35 | 7.4 | |
| | | | |

Head Unit-19.5"



Technical Specifications – Power

| | Metric | US |
|--|--------|--------|
| Head Unit-19.5" Dimensions (Landscape) | | |
| Height [mm/in] | 292.6 | 11.5 |
| Width [mm/in] | 494.8 | 19.5 |
| Depth [mm/in] | 29.4 | 1.2 |
| Volume (Litters/cubic inches) | 4.3 | 259.75 |
| | | |
| Head Unit-19.5" Dimensions (Portrait) | | |
| Height [mm/in] | 292.6 | 11.5 |
| Width [mm/in] | 488.8 | 19.2 |
| Depth [mm/in] | 29.4 | 1.2 |
| Volume (Litters/cubic inches) | 4.2 | 256.60 |
| Head Unit-19.5" Weight (Landscape) | | |
| [kg/lb.] | 5.70 | 12.6 |
| Head Unit-19.5" Weight (Portrait) | | |
| [kg/lb.] | 5.69 | 12.5 |
| | | |

| Head Unit-23.8" | | | |
|--|--------|--------|--|
| | Metric | US | |
| Head Unit-23.8" Dimensions (Landscape) | | | |
| Height [mm/in] | 339.9 | 13.4 | |
| Width [mm/in] | 576.4 | 22.7 | |
| Depth [mm/in] | 29.4 | 1.2 | |
| Volume (Litters/cubic inches) | 5.8 | 351.50 | |
| | | | |
| Head Unit-23.8" Dimensions (Portrait) | | | |
| Height [mm/in] | 339.9 | 13.4 | |
| Width [mm/in] | 570.4 | 22.5 | |
| Depth [mm/in] | 29.4 | 1.2 | |
| Volume (Litters/cubic inches) | 5.7 | 347.84 | |
| Head Unit-23.8" Weight (Landscape) | | | |
| [kg/lb.] | 6.80 | 15.0 | |
| Head Unit-23.8" Weight (Portrait) | | | |
| [kg/lb.] | 6.79 | 15.0 | |
| | | | |



Technical Specifications – Power

| HP Engage One Pro Advance Hub | | |
|----------------------------------|--------|------|
| | Metric | US |
| Hub Dimensions (with U-shape) | | |
| Height [mm/in] | 36.8 | 1.4 |
| Width [mm/in] | 305.0 | 12.0 |
| Depth [mm/in] | 220.0 | 8.7 |
| | | |
| Hub Dimensions (without U-shape) | | |
| Height [mm/in] | 28.5 | 1.1 |
| Width [mm/in] | 275.0 | 10.8 |
| Depth [mm/in] | 100.0 | 3.9 |
| Hub Weight with U-shape | | |
| Integrated Graphics [kg/lb.] | 1.00 | 2.2 |
| Discrete Graphics [kg/lb.] | 1.00 | 2.2 |
| Hub Weight (without U-shape) | | |
| Integrated Graphics [kg/lb.] | 0.69 | 1.5 |
| Discrete Graphics [kg/lb.] | 0.69 | 1.5 |

| HP Engage One Pro VESA hub | | | |
|----------------------------|--------|------|--|
| | Metric | US | |
| Dimensions | | | |
| Height [mm/in] | 150.0 | 5.9 | |
| Width [mm/in] | 125.0 | 4.9 | |
| Depth [mm/in] | 24.4 | 1.0 | |
| Weight(Without Adapter) | | | |
| [kg/lb.] | 0.54 | 1.20 | |
| [KĠ/tō·] | 0.54 | 1.2 | |



Technical Specifications – Power

| HP Engage One Pro Slim VESA Mount | | | |
|-----------------------------------|--------|------|--|
| | Metric | US | |
| Dimensions | | | |
| Height [mm/in] | 120.0 | 4.7 | |
| Width [mm/in] | 120.0 | 4.7 | |
| Depth [mm/in] | 10.5 | 0.4 | |
| Weight | | | |
| [kg/lb.] | 0.23 | 0.51 | |
| | | | |

| Engage One Pro — Performance Stand only | | | |
|---|--------|------|--|
| | Metric | US | |
| Weight | | | |
| [kg/lb.] | 2.025 | 4.46 | |

| Engage One Pro – Pro Stand only | | |
|---------------------------------|--------|----|
| | Metric | US |
| Weight | | |
| [kg/lb.] | 0.91 | 2 |

| Engage One Pro – Vertical Stand only | | | |
|--------------------------------------|--------|----|------|
| | Metric | US | |
| Weight | | | |
| [kg/lb.] | 1.33 | | 2.93 |

System Summary Dimension Matrix

| Display Heads | Width | Height | Thickness |
|---------------|--------------|------------|-----------|
| Only | (Horizontal) | (Vertical) | |



Technical Specifications – Power

| 15.6 Landscape | 397.6 | 241.0 | 26.4 |
|--------------------------------|-------|-------|------|
| 19.5 Landscape | 494.8 | 292.6 | 29.4 |
| 23.8 Landscape | 576.4 | 339.9 | 29.4 |
| 15.6 Portrait | 241.0 | 391.6 | 26.4 |
| 19.5 Portrait | 292.6 | 488.8 | 29.4 |
| 23.8 Portrait- Slim VESA only* | 339.9 | 570.4 | 29.4 |

NOTE: *23.8" Portrait can only be support with SLIM VESA mount, not configurable with any Column stand, not configurable with column hub

| | Width | Depth | Thickness |
|--|-------|-------|-----------|
| Stability Base Only | 305.0 | 220.0 | 11.7 |
| | | | |
| Stability Base With Advance Hub | 305.0 | 220.0 | 38.7 |
| | | | |
| Delta Height with Advance hub (Note 1 – Add 27 mm to height dimensions when using with the Advance | | | |
| Hub) | 305.0 | 220.0 | 27.0 |

| Performance Stand Low Position With Stability Base | +40 Tilt Angle From Vertical (Negative – Forward, Positive = Rear) | | | | Angle From Vertic orward, Positive = | |
|--|---|---|------------------|--|---|------------------|
| Dimensions | Height Top Edge of Screen (Note 1) | Height Bottom Edge of Screen (Note 1) | Overall Depth | Height Top Edge of Screen (Note 1) | Height Bottom edge of screen (Note 1) | Overall Depth |
| 15.6L | 313.5 | 112.1 | 220.0 | 289.8 | 146.6 | 220.0 |
| 19.5L | 335.2 | 92.3 | 234.8 | 305.3 | 133.7 | 256.8 |
| 23.8L | 353.3 | 74.2 | 250.0 | 317.1 | 121.8 | 251.6 |
| 15.6P | 371.1 | 54.4 | 264.4 | 327.4 | 108.9 | 274.0 |
| 19.5P | 410.3 | 17.1 | 297.9 | 354.3 | 84.6 | 437.9 |
| 23.8P VESA only | NA | NA | NA | NA | NA | NA |



Technical Specifications – Power

NOTE: *23.8" Portrait can only be support with SLIM VESA mount, not configurable with any Column stand, not configurable with column hub

Add 27 mm to all height dimensions if unit has Advance hub attached to the Column Stand

| Performance Stand High Position With Stability Base | +40 Tilt Angle From Vertical Forward Travel Limit (Negative – Forward, Positive = Rear) | | | | Angle From Vertic orward, Positive = | |
|---|---|---|------------------|--|---|------------------|
| Dimensions | Height Top Edge of Screen (Note 1) | Height Bottom Edge of Screen (Note 1) | Overall Depth | Height Top Edge of Screen (Note 1) | Height Bottom edge of screen (Note 1) | Overall Depth |
| 15.6L | 363.5 | 162.1 | 220.0 | 339.8 | 196.6 | 220.0 |
| 19.5L | 385.2 | 142.3 | 234.8 | 355.3 | 183.7 | 256.8 |
| 23.8L | 403.3 | 124.2 | 250.0 | 367.1 | 171.8 | 251.6 |
| 15.6P | 421.1 | 104.4 | 264.4 | 377.4 | 158.9 | 274.0 |
| 19.5P | 460.3 | 67.1 | 297.9 | 404.3 | 134.6 | 437.9 |
| 23.8P VESA only | NA | NA | NA | NA | NA | NA |

NOTE: *23.8" Portrait can only be support with SLIM VESA mount, not configurable with any Column stand, not configurable with column hub

Add 27 mm to all height dimensions if unit has Advance hub attached to the Column Stand

| HP Engage Pro Stand With Stability Base | +40 Tilt Angle From Vertical (Negative – Forward, Positive = Rear) | | | | : Angle From Vertic Forward, Positive = | |
|--|---|---|------------------|--|---|------------------|
| Dimensions | Height Top Edge of Screen (Note 1) | Height Bottom Edge of Screen (Note 1) | Overall Depth | Height Top Edge of Screen (Note 1) | Height Bottom edge of screen (Note 1) | Overall Depth |
| 15.6L | 313.4 | 112.0 | 224.0 | 289.6 | 146.4 | 232.9 |
| 19.5L | 335.0 | 92.2 | 234.8 | 305.1 | 135.5 | 267.9 |
| 23.8L | 380.2 | 101.1 | 240.8 | 317.0 | 121.7 | 308.9 |
| 15.6P | 371.0 | 54.3 | 271.1 | 327.3 | 108.8 | 352.1 |
| 19.5P | 410.2 17.0 336.6 | | | 354.2 | 84.5 | 437.9 |
| 23.8P VESA only | NA | NA | NA | NA | NA | NA |

NOTE: *23.8" Portrait can only be support with SLIM VESA mount, not configurable with any Column stand, not configurable with column hub

Add 27 mm to all height dimensions if unit has Advance hub attached to the Column Stand

| HP Engage Vertical Stand | +15 Tilt Angle From Vertical | +40 Tilt Angle From Vertical |
|---------------------------------|---------------------------------------|---------------------------------------|
| With Stability Base | (Negative – Forward, Positive = Rear) | (Negative – Forward, Positive = Rear) |
| , | () , | (, |



Technical Specifications – Power

| Dimensions | Height Top Edge of Screen (Note 1) | Height Bottom Edge of Screen (Note 1) | Overall Depth | Height Top Edge of Screen (Note 1) | Height Bottom edge of screen (Note 1) | Overall Depth |
|-----------------|--|---|------------------|--|---|------------------|
| 15.6L | 339.9 | 100.4 | 220.0 | 316.9 | 115.5 | 220.0 |
| 19.5L | 316.9 | 115.5 | 220.0 | 365.7 | 75.5 | 230.2 |
| 23.8L | 388.5 | 52.6 | 220.0 | 356.8 | 77.7 | 245.4 |
| 15.6P | 412.7 | 27.7 | 221.4 | 374.6 | 57.9 | 259.7 |
| 19.5P | NA | NA | NA | NA | NA | NA |
| 23.8P VESA only | NA | NA | NA | NA | NA | NA |

NOTE: *23.8" Portrait can only be support with SLIM VESA mount, not configurable with any Column stand, not configurable with column hub

Add 27 mm to all height dimensions if unit has Advance hub attached to the Column Stand



Technical Specifications - Miscellaneous Features

MISCELLANEOUS FEATURES

Management Features

- Advanced Configuration and Power Management Interface (ACPI). Allows the system to wake from a low power mode.
- Controls system power consumption, making it possible to place individual cards and peripherals in a low-power or powered-off state without affecting other elements of the system.
- Intel® Wired for Management support; industry wide initiative to make Intel® architecture based PCs, servers and mobile computers more inherently manageable out-of-the-box and over the network
- Dual State Power Button; acts as both an on/off button and a suspend-to-sleep button

HP Point of Sale Diagnostics UEFI:

• This utility enables hardware level testing outside the operating system on many components. The diagnostics can be invoked by pressing F2 at POST, and is available as a download from HP Support

Serviceability Features:

- System/Emergency ROM
- Flash ROM
- Flash Recovery with Video Configuration Record Software
- Over-Temp Warning on Screen (Requires IM Agents)
- Clear Password Jumper
- Clear CMOS Button
- Color coordinated cables and connectors
- Front power switch
- System memory can be upgraded without removing the system board or any internal components

Interpreting System Validation Diagnostic Front Panel LEDs and Audible Codes

During the system validation phase that occurs at system startup, the BIOS validates the functionality of the following subsystems and conditions:

- AC adapter
- System board power
- Processor failure
- BIOS corruption
- Memory failure
- Graphics failure
- System board failure
- BIOS authentication failure

If an error is detected, specific patterns of long and short blinks, accompanied by long and short beeps (where applicable) are used to identify the error. These patterns 48esi make up a two part code:

- Major the category of the error
- Minor the specific error within the category



NOTE: Single beep/blink codes are not used.

| Number of long beeps/blinks | Error category |
|-----------------------------|----------------|
| 1 | Not used |
| 2 | BIOS |
| 3 | Hardware |



Technical Specifications - Miscellaneous Features

| 4 | Thermal |
|---|--------------|
| 5 | System board |

Patterns of blink/beep codes are determined by using the following parameters:

- 1 second pause occurs after the last major blink.
- 2 second pause occurs after the last minor blink.
- Beep error code sequences occur for the first 5 iterations of the pattern and then stop.
- Blink error code sequences continue until the computer is unplugged or the power button is pressed.



NOTE: Not all diagnostic lights and audible codes are available on all models.

The red LED blinks to represent the major error category (long blinks). The white LED blinks to represent the minor error category (short blinks). For example, '3.5' indicates 3 long red blinks and 5 short white blinks to communicate the processor is not detected.

| Category | Major/minor code | Description |
|--------------|------------------|--|
| BIOS | 2.2 | The main area (DXE) of BIOS has become corrupted and there is no recovery binary image available. |
| | 2.3 | The embedded controller policy requires the user to enter a key sequence. |
| | 2.4 | The embedded controller is checking or recovering the boot block. |
| Hardware | 3.2 | The embedded controller has timed out waiting for BIOS to return from memory initialization. |
| | 3.3 | The embedded controller has timed out waiting for BIOS to return from graphics initialization. |
| | 3.4 | The system board displays a power failure (crowbar).* |
| | 3.5 | The processor is not detected.* |
| | 3.6 | The processor does not support an enabled feature. |
| Thermal | 4.2 | A processor over temperature condition has been detected.* |
| | 4.3 | An ambient temperature over temperature condition has been detected. |
| | 4.4 | An MXM over temperature condition has been detected. |
| System board | 5.2 | The embedded controller cannot find valid firmware. |
| | 5.3 | The embedded controller has timed out waiting for the BIOS. |
| | 5.4 | The embedded controller has timed out waiting for BIOS to return from system board initialization. |
| | 5.5 | The embedded controller rebooted the system after a possible lockup condition had been detected through the use of a System Health Timer, Automated System Recovery Timer, or other mechanism. |

^{*} Indicates hardware triggered event; all other events are controlled by the BIOS.

TEMPERATURE, HUMIDITY, ALTITUDE

Temperature

Operating Non-operating 50° to 104° F (10 to 40° C) -22° to 149° F (-30° to 65° C)



Technical Specifications - Miscellaneous Features

| Humidity | Operating | 20%-85% relative humidity at max inlet temperature |
|-----------------|---------------|--|
| | Non Operating | 20%-85% relative humidity at max inlet temperature |
| Shock | Operating | 40g, six surfaces |
| | Non Operating | 30g, six surfaces |
| Vibration | Operating | 2-g peak acceleration |
| | Non Operating | 3-g peak acceleration |
| Altitude | Operating | 0 to 10,000 ft (3,048 m) |
| (unpressurized) | Non-operating | 0 to 30,000 ft (9,144 m) |



ENVIRONMENTAL & INDUSTRY

Environmental Data

Eco-Label Certifications & declarations

This product has received or is in the process of being certified to the following approvals and may be labeled with one or more of these marks:

- IT ECO declaration
- US ENERGY STAR® certified configurations available
- EPEAT® Silver registered configurations available in the United States. See http://www.epeat.net for registration status in your country.

Sustainable Impact Specifications

- 54% post-consumer recycled plastic4
- Low halogen1
- Ocean-Bound Plastic in speaker enclosure²
- 25% ITE-derived closed loop plastic⁶

System Configuration

The configuration used for the Energy Consumption and Declared Noise Emissions data for the Engage One Pro model is based on a typically configured system featuring an SSD, a high efficiency power supply, and a Microsoft Windows® operating system.

HP Engage One Pro AiO System Model 15.6"

Energy Consumption (in accordance with US ENERGY

| STAR® test method) | 115VAC, 60Hz | 230VAC, 50Hz | 100VAC, 60Hz |
|-------------------------------|--------------|--------------|--------------|
| Normal Operation (Short idle) | 10.79W | 10.87W | 10.63W |
| Normal Operation (Long idle) | 9.53 W | 9.53W | 9.41W |
| Sleep | 1.77 W | 1.76W | 1.76W |
| Off | 0.95W | 0.96W | 0.95W |
| Heat Dissipation* | 115VAC, 60Hz | 230VAC, 50Hz | 100VAC, 60Hz |
| Normal Operation (Short idle) | 42.89 BTU/hr | 44.59 BTU/hr | 43.02 BTU/hr |
| Normal Operation (Long idle) | 36.54 BTU/hr | 37.39 BTU/hr | 36.74 BTU/hr |
| Sleep | 11.15 BTU/hr | 11.29 BTU/hr | 11.12 BTU/hr |
| Off | 3.92 BTU/hr | 3.99 BTU/hr | 3.92 BTU/hr |

^{*} Heat dissipation is calculated based on the measured watts, assuming the service level is attained for one hour

Declared Noise Emissions (in accordance with ISO 7779 and ISO 9296)

Typically Configured – Idle Fixed Disk – Random writes

| | ldle | Operating | | ldle | Oper | ating |
|-----------|----------------------------------|--|---|----------------------------------|---|--------------------------------------|
| | ECMA-74 C.15.3.2 Idle mode | ECMA-74 C.9.3.2 Drive Random Seek | ECMA-74 C.15.3.3 g Active Mode | ECMA-74 C.15.3.2 Idle Mode | ECMA-74 C.9.3.2 Drive Random Seek | ECMA-74 C.15.3.3 g Active Mode |
| Landscape | 2.7 | 2.8 | 3.6 | 17.8 | 18.8 | 26.5 |
| Portrait | 2.7 | 2.7 | 3.5 | 17.6 | 18.5 | 24.3 |

NOTE: Energy efficiency data listed is for an ENERGY STAR® compliant product if offered within the model family. HP computers marked with the ENERGY STAR® Logo are compliant with the applicable U.S. Environmental Protection Agency (EPA) ENERGY STAR® specifications for computers. If a model family does not offer ENERGY STAR® compliant configurations, then energy efficiency data listed is for a typically configured PC featuring a hard disk drive, a high efficiency power supply, and a Microsoft Windows® operating system.

HP Engage One Pro AiO System Model 19.5"

Energy Consumption (in accordance with US ENERGY STAR® test method)

115VAC, 60Hz 230VAC, 50Hz 100VAC, 60Hz



| Normal Operation (Short idle) | 12.58W | 13.07W | 12.65 W |
|-------------------------------|--------------|--------------|--------------|
| Normal Operation (Long idle) | 10.71 W | 10.96W | 10.79 W |
| Sleep | 3.28 W | 3.31W | 3.26W |
| Off | 1.15W | 1.18 W | 1.15 W |
| Heat Dissipation* | 115VAC, 60Hz | 230VAC, 50Hz | 100VAC, 60Hz |
| Normal Operation (Short idle) | 42.89 BTU/hr | 44.59 BTU/hr | 43.02 BTU/hr |
| Normal Operation (Long idle) | 36.54 BTU/hr | 37.39 BTU/hr | 36.74 BTU/hr |
| Sleep | 11.15 BTU/hr | 11.29 BTU/hr | 11.12 BTU/hr |
| Off | 3.92 BTU/hr | 3.99 BTU/hr | 3.92 BTU/hr |

^{*} Heat dissipation is calculated based on the measured watts, assuming the service level is attained for one hour

Declared Noise Emissions (in accordance with ISO 7779 and ISO 9296)

Typically Configured – Idle Fixed Disk – Random writes

| | | Idle | Operating | | Idle | Ope | rating |
|---|-----------|----------------------------------|--|---|----------------------------------|--|-----------------------------------|
| | | ECMA-74 C.15.3.2 Idle mode | ECMA-74 C.9.3.2 Drive Random Seek | ECMA-74 C.15.3.3 g Active Mode | ECMA-74 C.15.3.2 Idle Mode | ECMA-74 C.9.3.2 Drive Random Seek | ECMA-74 C.15.3.3 g Active Mode |
| | Landscape | 2.7 | 3.2 | 3.5 | 18.7 | 19.5 | 25.6 |
| Ì | Portrait | 2.9 | 3.3 | 3.6 | 19.1 | 21.1 | 26.1 |

HP Engage One Pro AiO System Model 23.8" **

Energy Consumption

(in accordance with US ENERGY

| STAR® test method) | 115VAC, 60Hz | 230VAC, 50Hz | 100VAC, 60Hz |
|-------------------------------|--------------|--------------|--------------|
| Normal Operation (Short idle) | 21.49W | 21.55W | 21.27W |
| Normal Operation (Long idle) | 10.41W | 10.52W | 10.31W |
| Sleep | 1.56W | 1.55W | 1.56W |
| Off | 0.85W | 0.86W | 0.85W |
| Heat Dissipation* | 115VAC, 60Hz | 230VAC, 50Hz | 100VAC, 60Hz |
| Normal Operation (Short idle) | 42.89 BTU/hr | 44.59 BTU/hr | 43.02 BTU/hr |
| Normal Operation (Long idle) | 36.54 BTU/hr | 37.39 BTU/hr | 36.74 BTU/hr |
| Sleep | 11.15 BTU/hr | 11.29 BTU/hr | 11.12 BTU/hr |
| Off | 3.92 BTU/hr | 3.99 BTU/hr | 3.92 BTU/hr |

^{*} Heat dissipation is calculated based on the measured watts, assuming the service level is attained for one hour

Declared Noise Emissions (in accordance with ISO 7779 and ISO 9296)

Typically Configured – Idle Fixed Disk – Random writes

| | Idle | Operatir | ng | ldle | Oper | ating |
|-----------|----------------------------------|--|---|----------------------------------|---|--------------------------------------|
| | ECMA-74 C.15.3.2 Idle mode | ECMA-74 C.9.3.2 Drive Random Seek | ECMA-74 C.15.3.3 g Active Mode | ECMA-74 C.15.3.2 Idle Mode | ECMA-74 C.9.3.2 Drive Random Seek | ECMA-74 C.15.3.3 g Active Mode |
| Landscape | 3.0 | 3.0 | 3.5 | 18.6 | 19.5 | 25.7 |
| Portrait | 3.1 | 3.1 | 3.5 | 19.3 | 21.2 | 27.6 |

^{**}TCO is only offered on the 23.8"



Longevity and Upgrading

This product can be upgraded, possibly extending its useful life by several years. Upgradeable features and/or components contained in the product may include:

- 2 memory slots
- M.2 2230 slot for WLAN
- (1) M.2 2280 slot for SSD

Spare parts are available throughout the warranty period and or for up to "5" years after the end of production.

Batteries

This battery(s) in this product comply with EU Directive 2006/66/EC

Batteries used in the product do not contain: Mercury greater the1ppm by weight Cadmium greater than 20ppm by weight

Battery size: CR2032 (coin cell)

Battery type: Lithium

Additional Information

- This product is in compliance with the Restrictions of Hazardous Substances (RoHS) directive – 2011/65/EC.
- This HP product is designed to comply with the Waste Electrical and Electronic Equipment (WEEE) Directive – 2002/96/EC.
- This product is in compliance with California Proposition 65 (State of California; Safe Drinking Water and Toxic Enforcement Act of 1986).
- This product is in compliance with the IEEE 1680.1 (EPEAT) standard at the <Silver> level, see www.epeat.net
- Plastics parts weighing over 25 grams used in the product are marked per ISO11469 and ISO1043.
- This product contains 45.16% post-consumer recycled plastic (by wt.)
- This product is 96% recycle-able when properly disposed of at end of life.

Packaging Materials

External: PAPER/Corrugated

Internal: PLASTIC/Polyethylene Expanded – EPE

PLASTIC/Polyethylene low density - LDPE

The EPE foam packaging material is made from 100% recycled content.

The corrugated paper packaging materials contains at least 35% recycled content.

Material Usage

This product does not contain any of the following substances in excess of regulatory limits (refer to the HP General Specification for the Environment at

http://www.hp.com/hpinfo/globalcitizenship/environment/pdf/gse.pdf):

- Asbestos
- Certain Azo Colorants
- Certain Brominated Flame Retardants may not be used as flame retardants in plastics
- Cadmium
- Chlorinated Hydrocarbons
- Chlorinated Paraffins
- Formaldehyde
- Halogenated Diphenyl Methanes
- Lead carbonates and sulfates
- Lead and Lead compounds



- Mercuric Oxide Batteries
- Nickel finishes must not be used on the external surface designed to be frequently handled or carried by the user.
- Ozone Depleting Substances
- Polybrominated Biphenyls (PBBs)
- Polybrominated Biphenyl Ethers (PBBEs)
- Polybrominated Biphenyl Oxides (PBBOs)
- Polychlorinated Biphenyl (PCB)
- Polychlorinated Terphenyls (PCT)
- Polyvinyl Chloride (PVC) except for wires and cables, and certain retail packaging has been voluntarily removed from most applications.
- Radioactive Substances
- Tributyl Tin (TBT), Triphenyl Tin (TPT), Tributyl Tin Oxide (TBTO)

Notes: * EPE foam packaging material is considered "recycled" pre-Consumer. The scrap or waste EPE material from the manufacturing process of these EPE foam pieces are re-introduced into the manufacturing process.

Packaging Usage

HP follows these guidelines to decrease the environmental impact of product packaging:

- Eliminate the use of heavy metals such as lead, chromium, mercury and cadmium in packaging materials.
- Eliminate the use of ozone-depleting substances (ODS) in packaging materials.
- Design packaging materials for ease of disassembly.
- Maximize the use of post-consumer recycled content materials in packaging materials.
- Use readily recyclable packaging materials such as paper and corrugated materials.
- Reduce size and weight of packages to improve transportation fuel efficiency.
- Plastic packaging materials are marked according to ISO 11469 and DIN 6120 standards.

End-of-life Management and Recycling

HP Inc. offers end-of-life HP product return and recycling programs in many geographic areas. To recycle your product, please go to: http://www.hp.com/go/reuse-recycle or contact your nearest HP sales office. Products returned to HP will be recycled, recovered or disposed of in a responsible manner.

The EU WEEE directive (2002/95/EC) requires manufacturers to provide treatment information for each product type for use by treatment facilities. This information (product disassembly instructions) is posted on the HP Inc. web site at: http://www.hp.com/go/recyclers. These instructions may be used by recyclers and other WEEE treatment facilities as well as HP OEM customers who integrate and re-sell HP equipment.

HP Inc. Corporate Environmental Information

For more information about HP's commitment to the environment

Global Citizenship Report

http://www.hp.com/hpinfo/globalcitizenship/gcreport/index.html

Eco-label certifications

http://www8.hp.com/us/en/hp-information/environment/ecolabels.html

ISO 14001 certificates:

PC Product Design ISO 14001 certificate

and

HP Operations ISO 14001 certificate



Footnotes

¹External power supplies, WWAN modules, power cords, cables and peripherals excluded. Service parts obtained after purchase may not be Low Halogen.

²Percentage of ocean-bound plastic contained in each component varies by product

⁴Recycled plastic content percentage is based on the definition set in the IEEE 1680.1-2018 standard.

⁶ITE Derived Closed Loop Plastic percentage is based on the definition set in the IEEE 1680.1-

2018 standard.



HP Engage One After Market Option Matrix

HP Engage One Pro Advance Hubs & cable AMOs

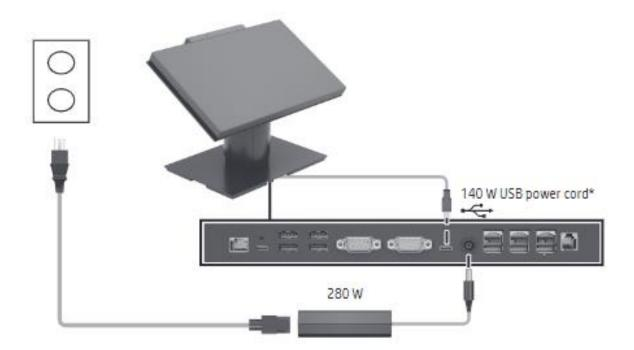
AMO Part No. Description

9YH40AA#xxx HP Engage One Pro Adv Fan-less Hub *

156N6AA#xxx HP Engage One Pro Adv Fan-less Hub White *

*Included 280W PSU/1.8M cord, need one of the separate cable below

| 2Z8M9AA | HP Engage One Pro 2m USB-C® cable black |
|---------|---|
| 2Z8N0AA | HP Engage One Pro 0.5m USB-C® cable black |
| 2Z8N2AA | HP Engage One Pro 2m USB-C® cable gray |
| 2Z8N1AA | HP Engage One Pro 0.5m USB-C® cable gray |



Additional Cable available to connect the Column hub or the VESA hub to the Advance hub below

| 201A2AA | HP Engage One Pro Column/VESA hub to Advance hub 2m black |
|--------------------|---|
| 201A1AA | HP Engage One Pro Column/VESA hub to Advance hub 0.5m black |
| 316D6AA 316D7AA | HP Engage One Pro Column/VESA hub to Ad hub 2m gray HP Engage One Pro Column/VESA hub to Ad hub 0.5m gray |

HP Engage One Pro VESA Hubs & cable AMOs

Description

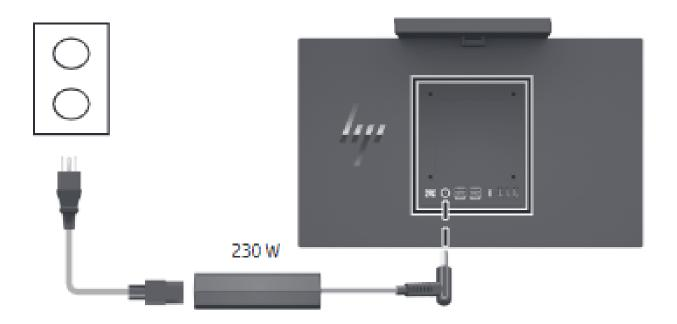


HP Engage One After Market Option Matrix

9YH42AA#xxx

Engage One Pro VESA Hub**

**Included 230W PSU/1.8M cord & cable



Additional Cable available to connect the Column hub or the VESA hub to the Advance hub below

| 201A2AA | HP Engage One Pro Column/VESA hub to Advance hub 2m black |
|---------|---|
| 201A1AA | HP Engage One Pro Column/VESA hub to Advance hub 0.5m black |
| 316D6AA | HP Engage One Pro Column/VESA hub to Ad hub 2m gray |
| 316D7AA | HP Engage One Pro Column/VESA hub to Ad hub 0.5m gray |

HP Engage One Pro Mounting Option AMOs

Description

| 1A4E7AA | Engage One Pro Slim VESA |
|---------|---------------------------------------|
| 326R7AA | Engage One Pro Slim VESA White |
| 9YH43AA | Engage One Pro U-shaped Adapter |
| 156N7AA | Engage One Pro U-shaped Adapter White |



AMO Part No.

HP Engage One After Market Option Matrix

1A4E5AA

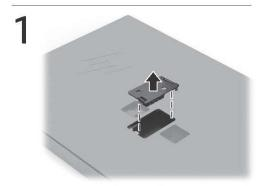
1A4E6AA

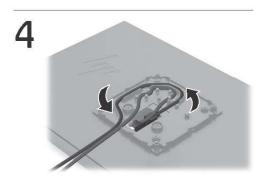
2W7M4AA

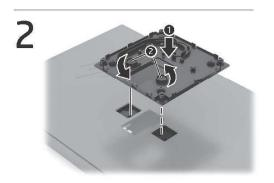
2W7M3AA


9YH51AA

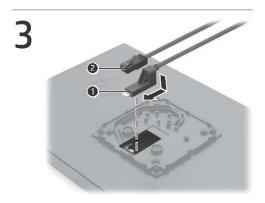
HP Engage One Pro AiO Stability Plate
HP Engage One Pro AiO Stability Plate White
Engage One Pro Flexible Pole Single Mount
Engage One Pro Flexible Back-to-Back Bracket
Engage One Pro Undercounter Mount











HP Engage One Pro Mounting Option AMOs

HP Engage One After Market Option Matrix

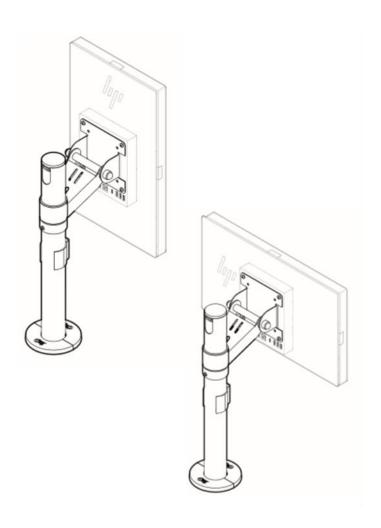
AMO Part No.

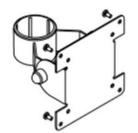
2W7M4AA

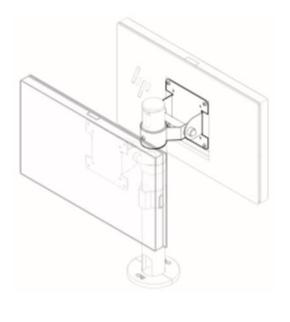
2W7M3AA

Description

Engage One Pro Flexible Pole Single Mount
Engage One Pro Flexible Back-to-Back Bracket







Single Pole Back-to-Back Pole

HP Engage One Pro Customer Facing Displays (CFDs)

| AMO# | Description |
|---------|--|
| 9YH48AA | HP Engage One Pro 6.6 inch Customer Facing Display |
| 156N8AA | HP Engage One Pro 6.6 inch White Customer Facing Display |
| 10P79AA | HP Engage 6.6 inch Pole Display |
| 156N9AA | HP Engage 6.6 inch W Pole Display |
| | |



HP Engage One After Market Option Matrix

| 1XD80AA#ABA, #ABT, #AC3 | HP Engage One 10 Display |
|-------------------------------|---|
| 1XD81AA#ABA, #ABT, #AC3 | HP Engage One 10t Display |
| 3FH66AA#ABA, #ABT, #AC3 | HP Engage One 10w Display |
| 3FH67AA#ABA, #ABT, #AC3 | HP Engage One 10tw Display |
| 20C49AA#AB1, #AB2, #ABT, #AC3 | HP Engage One 14 FHD Monitor |
| 20C50AA#AB1, #AB2, #ABT, #AC3 | HP Engage One 14 FHD No Stand Monitor |
| 20C51AA#AB1, #AB2, #ABT, #AC3 | HP Engage One 14t FHD Monitor |
| 20C52AA#AB1, #AB2, #ABT, #AC3 | HP Engage One 14t FHD No Stand Monitor |
| 2D9V5AA#ABT, #AC3 | HP Engage One 16t FHD Monitor |
| 2D9X0AA#ABT, #AC3 | HP Engage One 16t FHD No Stand Monitor |
| 2D9Y5AA#ABT, #AC3 | HP Engage One 16ts FHD Monitor |
| 2D9Z4AA#ABT, #AC3 | HP Engage One 16ts FHD No Stand Monitor |

HP Engage One Pro Customer Facing Displays (CFDs) Stands

Description

Description

| APIO# | Description |
|---------|---|
| | |
| 10P60AA | HP Engage 6 Clean Mount Arm Bracket |
| 10P61AA | HP Engage 6 Stability Mount Arm Bracket |
| 10P77AA | HP Engage 10 Clean Mount Stand |
| 10P78AA | HP Engage 10 Stability Mount Stand |
| 10P58AA | HP Engage 14 Clean Mount Stand |
| 10P62AA | HP Engage 14 Stability Mount Stand |
| | |

HP Integrated Peripherals AMOs

| | 2000- |
|-------------------------|--|
| 9YH50AA | HP Engage One Pro Fingerprint Reader |
| 2U551AA | HP Engage One Pro Magnetic Stripe Reader |
| 2V9G4AA | HP Engage One Pro White Magnetic Stripe Reader |
| 9YH49AA#AB4, #ABA, #ABB | HP Engage One Pro Bar Code Scanner |

HP All-in-One Adjustable Height Stand

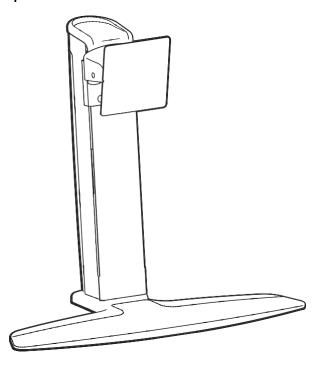
For Engage One Pro 23.8" All-in-One systems



AMO#

AMO#

HP Engage One After Market Option Matrix



Model

HP All-in-One Adjustable Height Stand Black HP All-in-One Adjustable Height Stand White 518U6AA 518U7AA

Introduction

Optimize viewing of the Engage One Pro 23.8" All-in-One system with the HP All-in-One Adjustable Height Stand. Available in either black or white, this stand allows for height adjustment, tilt, and pan.

Key Features and Benefits

- Position All-in-One for maximum ergonomic comfort—promotes wellness in any work area
- Small footprint frees up your workspace and increases your efficiency
- Integrated base rollers enable 360° rotation of the stand so you can share your views with others
- Features technology that enables light touch adjustments without levers or knobs
- Five-inch (13 cm) height adjustment (landscape mode) ergonomically accommodates average range of users
- Easy to use—simple installation and effortless operation
- Everything is included to neatly route cables behind the stand, out of the way
- IEC 62368-1 certified

Compatibility

The HP All-in-One Adjustable Height Stands are compatible with the Engage One Pro 23.8" All-in-One system, both in portrait and landscape orientation, when an Engage One Pro VESA Mount or VESA Hub is configured on the system.

Requirements: The Engage One Pro VESA Mount or the Engage One Pro VESA Hub is required to mount the HP Engage One Pro 23.8" system onto the HP All-in-One Adjustable Height Stand. SKU options are listed below and are sold separately from the stand.



HP Engage One After Market Option Matrix

<u>Drop-in-box SKUs (for configuration with HP Engage One Pro system)</u>

For black systems:

- HP Engage One Pro AiO Slim VESA Mount (9UK55AV)
- HP Engage One Pro AiO VESA Hub (9UK53AV)

For white systems:

- HP Engage One Pro AiO Slim VESA Mount White (10J22AV)
- HP Engage One Pro AiO VESA Hub White (1H8A1AV)

After-market option SKUs

For black systems:

- HP Engage One Pro AiO Slim VESA Mount (1A4E7AA)
- HP Engage One Pro AiO VESA Hub (9YH42AA)

For white systems:

- HP Engage One Pro AiO Slim VESA Mount White (326R7AA)
- HP Engage One Pro AiO VESA Hub White (326R6AA)

Certifications:

- IEC 62368-1:2014
- UL 62368-1, 2nd Ed. And CAN/CSA C22.2 No. 62368-1-14, 2nd Ed.

Compliant with:

- EN 62368-1:2014/ A11:2017
- BS EN 62368-1:2014/ A11:2017

Service and Support

Three (3) year limited warranty with advance exchange when purchased from HP.

General

Lift (Height Adjust) in Landscape 5" (13 cm)

Mode

Lift (Height Adjust) in Portrait 2.5" (6.4 cm)

Mode

Weight Capacity 16-36 lb (7.3-16.3 kg)

Monitor up/down tilt Up to +25°/ -5° (depends on the height)

Pan 360°

Mechanical

Product Weight 13.8 lb (6.2 kg)

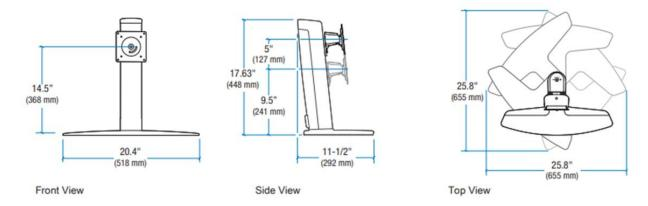
Product Dimensions 20.4" x 11.5" x 17.6" (51.8 cm x 29.2 cm x 44.8 cm)

Shipping Weight 17.4 lb (7.9 kg)

Shipping Dimensions 23" x 13" x 7.3" (58.5 cm x 33.0 cm x 18.5 cm)



HP Engage One After Market Option Matrix



Box Contents

Base, stand, monitor mounting bracket, screws, weight adjustment tool, cable ties, quick-setup manual

HP Engage 6.6 inch Customer Facing Display



Model

HP Engage 6.6 inch Customer Facing Display
HP Engage 6.6 inch Customer Facing Display White

9YH48AA 156N8AA

Introduction

Give customers a clear view of their transactions and sharing engaging, colorful, dynamic content at the point of sale with LCD touch display.



HP Engage One After Market Option Matrix

Key Benefits

- 6.6 inch diagonal compact LCD display that integrates easily into your retail solution.
- Position as need with adjustable height and swiveling of the display head.
- Place the durable, dust resistant display in a range of high traffic areas.
- A USB connector powers the display and eliminated the need for additional cabling.
- The edge to edge, bezel free 64esign is easy to clean, helps protection from dust, and create a sleek, modern appearance.



Overview - After Market Options

Compatibility

The HP Engage 6.6 inch Customer Facing Display is compatible with HP Retail Point of Sale Systems.

Note: Not all Point of Sale system models are available in all regions.

Service and Support

Three (3) year limited warranty with advance exchange when purchased from HP.



Overview - After Market Options

General

Display MethodBacklit LEDBrightness400 NitsResolution1440 x 720

 Pixel Pitch
 0.105 x 0.105 mm

 Active Area
 75.6 (H) x 151.2 (V) mm

Contrast Ratio 1000:1 (max)

Response Rate 25 ms (rise+fall time)

Viewing Angle Left: 85°

Right: 85° Top: 85° Bottom: 85°

Color Gamut 70% (CIE 1931 Standard NTSC)

Mechanical

Display Dimensions

(WxHxD)

171.4 x 76.2 x 56.35 mm

Display Weight 0.25 kg

Hinge Adjustability Rotation Range 0°~90° (normal using)

Folded to 90° for shipping

Color HP Black / White

Connection

Interface USB

Power

Operating Voltage 5V

Full Load Current 6.5W (DC +5V, 1300mA)

Idle Current 0.64W TBD

Temperature Range

Operating 0°C to 35°C [32 to 95°F] at 10% to 90% humidity (non-condensing)

Non-operating -30°C to 65°C [-22 to 149°F] at 0% to 95% humidity (38.7°C maximum wet bulb

temperature)

Webcam 30fps USB 2.0 webcam, 5MP (2560x1920) resolution

Note: The Integrated webcam is a windows Hello Camera and IR is supported on 5MP

Camera

Operating System

Compatible with: Windows 11 Pro 64-bit

Windows 10 Professional 64-bit)

Windows 10 IoT Enterprise 2019 LTSC (64-bit)

Windows Server 2019 Standard

FreeDos 3.0

Ubuntu Desktop 18.04 LTS CentOS 7

Android 11 AOSP Android 11 GMS

Kit Contents

HP Engage 6.6 inch Customer Facing Display, documentation, warranty card.



Overview - After Market Options

HP Engage One Pro Bar Code Scanner*



*Integrated scanner supports OCR Passport Reading

Model

HP Engage One Pro Bar Code Scanner (Americas) HP Engage One Pro Bar Code Scanner (Europe) HP Engage One Pro Bar Code Scanner (Asia) 9YH49AA#ABA 9YH49AA#ABB 9YH49AA#AB4

Compatibility

The HP Engage One Pro Barcode Scanner is compatible with the HP Engage One Pro All-in-One system.

Service and Support

Three (3) year limited warranty with advance exchange when purchased from HP.

Overview - After Market Options

General

Image Sensor 1200 x 800 CMOS
Illumination Aimer White LED

Red LED 625± 10nm

Depth of Field Typical Performance *

Narrow Width Depth of Field

EAN-13 75mm-400mm (13mil)
Code39 105mm-250mm (5mil)
PDF-417 80mm-225mm (6.7mil)
Data Matrix 75mm-215mm (10mil)
QR Code 45mm-295mm (15mil)

Symbol Contrast 25% minimum reflectance

 Roll (tilt)
 360°

 Pitch
 ±60°

 Skew
 ±60°

Field of View Horizontal 42°, Vertical 28°

1D decode symbologies Autodiscriminates all standard 1D codes including GS1 DataBar™ linear codes.

2D decode symbologies Aztec Code

Chinese Sensible Code

Code One
Data Matrix
GM Code
MaxiCode
MicroPDF417
Micro QR Code
PDF417
QR Code

Postal decode Australian Post

symbologies KIX Post

Royal Mail USPS Planet USPS Postnet

OCR symbologies Passport OCR

Mechanical

Dimensions (W xD x H) 30.7 x 45.0 x 10.1 mm (Maximum)

Weight 9.6g Color Black

Interface/Connection

Interface USB

Temperature

 Operating
 -20°C to 40°C (-4°F to 104°F)

 Storage
 -40°C to 70°F (-40°F to 158°F)

Humidity (non- 5% to 95%

condensing)

Operating Voltage 5VDC±5%

Current at 5VDC Operating: 300mA (RMS typical), 450mA (RMS max.)

Power

Overview - After Market Options

Idle: <50mA

Sleep: <1.5mA

Rated Power Consumption

1.5 W Typical

Drivers

Windows USB HID-KB and OPOS & JPOS (via USB-COM mode drivers)

Ambient Light 0- 100,000 lux

Water Penetration Protection

IP54

Operating System

Compatible with: Windows

Windows 11 Pro 64-bit Windows 10 Pro 64bit

Windows 10 IoT Enterprise 2016 LTSB 64bit (RS1) Windows 10 IoT Enterprise 2019 LTSC 64bit (RS5)

Linux

Red Hat/CentOS 5.6.8and above (64 bit) SUSE Enterprise Linux 15 SP3 and above (64 bit) Ubuntu 12.04/14.04 LTS and above (64 bit)

Android

Android 8-0 and above

Agency Certifications

FCC Part15, Class B, CE EMC Class B, IEC62471, RoHS, IEC 62368-1

Kit Contents

HP Engage One Pro Barcode Scanner, documentation, warranty card.



Overview - After Market Options

HP Engage One Magnetic Stripe Reader





Model

HP Engage One Pro Magnetic Stripe Reader HP Engage One Pro White Magnetic Stripe Reader 2U551AA 2V9G4AA

Compatibility

The HP Engage One Pro Magnetic Stripe Reader is compatible with the HP Engage One Pro All-in-One System.

NOTE: Not all Point of Sale system models are available in all regions.

Service and Support

Three (3) year limited warranty with advance exchange when purchased from HP.

Overview - After Market Options

General

Magnetic stripe formats ISO 7811, AAMVA

Card Thickness 0.38 to 1.14 mm (0.015 to 0.045 in)

Indicators Bi-colored LED, beeper (requires system audio driver)

Card Speed 3 to 75 ips (7.6 to 190.5 cm/s)

Mechanical

Weight 5.67 g

Slot width 1.14 mm (0.045 in)

Color HP Black HP White

Connection

Interface Eight-pin male Molex 51021-0800

Cable Length $125 \pm 6.4 \text{ mm}$

Power

Power Supply 3.0 to 3.6 VDC I/O Voltage Range 2.7 to 3.6 VDC

Active Power Supply 5

Current

mA Standby Power 0.03 mA

Supply Current

Temperature Range

Operating 0°C to 55°C

Relative Humidity -10% to 90% non-condensing

Reliability

Operating Life 1,000,000 card swipes minimum

Agency Certifications

FCC, CE, USB-IF

Operating Systems

Compatible with: Windows 11 Pro 64-bit

Windows 10 Professional (64-bit)

Windows 10 IoT Enterprise 2019 LTSC (64-bit) Windows 10 IoT Enterprise 202x LTSC (64-bit)

Windows Server 2016 Standard Windows Server 2019 Standard

FreeDos 3.0

Ubuntu Desktop 18.04 LTS

CentOS 7

Android 11 AOSP Android 11 GMS

Kit Contents

HP Engage One Pro Magnetic Stripe Reader, documentation, warranty card.

Overview - After Market Options

HP Engage One Pro Fingerprint Reader



Model

HP Engage One Pro Fingerprint Reader

9YH50AA

Compatibility

The HP Engage One Pro Fingerprint Reader is compatible with the HP Engage One Pro All-in-One System.

Service and Support

Three (3) year limited warranty with advance exchange when purchased from HP.

Overview - After Market Options

General

Sensor Type Capacitive

Array Size 208 x 288 pixels

Image Resolution 508 DPI

Gray Scale 8-bit (256 levels)

Mechanical

Image Area 10.4 x 14.4 mm Image/Coating Steel Coat **HP Black** Color

Digital ID Reliability

NVM Storage 100 templates **Data Retention** 20 years

Erase/Write 100,000 cycles

Interface/Connection

Interface **USB 2.0**

Interface Connector 5 pin, 0.8mm pitch wire-type (gold-plated)

Temperature

Operating -30° to +85°C Storage -40° to +85°C **Humidity (non-**5% to 85%

condensing)

ESD Tolerance IEC 61000-4-2 Level 4

Power

Consumption Supply voltage: single supply voltage, 3.0V to 3.6V

Imaging mode: 105 mA@3.3V Sleep mode: 1350 uA @ 3.3V

Wake-up Time

< 15 ms (Sleep to imaging)

Drivers

Windows USB HID-KB and OPOS & JPOS (via USB-COM mode drivers)

Operating Systems

Compatible with: Windows 11 Pro 64-bit

Windows 10 Professional (64-bit)

Windows 10 IoT Enterprise 2019 LTSC (64-bit) Windows 10 IoT Enterprise 202x LTSC (64-bit)

Windows Server 2016 Standard Windows Server 2019 Standard

FreeDos 3.0

Ubuntu Desktop 18.04 LTS

CentOS 7

Android 11 AOSP Android 11 GMS

Agency Certifications

FCC (47 CFR) Part 15C, Section 15.247 & 15.249

Kit Contents

HP Engage One Pro Fingerprint Reader, documentation, warranty card.

Overview - After Market Options

Service and Support

Ninety-day (90-90-90), one-year (1-1-1), and three-year (3-3-3) limited warranty delivers (ninety days/one year/three years) of on-site, next business day² service for parts and labor and complimentary limited technical support.³ Three-year onsite and labor are not available in all countries. Service offers terms up to 5 years by choosing an optional HP Care Pack.¹ To choose the right level of service for your HP product, visit HP Care Pack Central: http://www.hp.com/go/cpc

NOTES:

- 1. Terms and conditions may vary by country. Certain restrictions and exclusions apply. Other warranty variations may be offered in your region.
- 2. On-site service may be provided pursuant to a service contract between HP and an authorized HP third-party provider, and is not available in certain countries. Global service response times are based on commercially reasonable best effort and may vary by country.
- 3. Technical support applies only to HP-configured Compaq and third-party HP-qualified hardware and software. 24 x 7 support may not be available in some countries.

| Date of change: | Version History: | | Description of change: |
|--------------------|------------------|---------|--|
| March 2, 2021 | From v1 to v2 | Changed | At A Glance and ENVIRONMENTAL & INDUSTRY sections |
| April 14, 2021 | From v2 to v3 | Changed | Environmental Data section |
| April 28, 2021 | From v3 to v4 | Changed | Networking and HP Engage One Pro Advance Hubs & cable AMOs |
| | | | sections |
| May 3, 2021 | From v4 to v5 | Changed | Ports section |
| May 28, 2021 | From v5 to v6 | Changed | HP Engage 6.6 inch Customer Facing Display section |
| May 31, 2021 | From v6 to v7 | Changed | HP Smart Support and footnote |
| June 9, 2021 | From v7 to v8 | Changed | WEIGHTS & DIMENSIONS section |
| June 23, 2021 | From v8 to v9 | Changed | OPERATOR DISPLAY section |
| June 28, 2021 | From v9 to v10 | Changed | HP Engage One Pro Mounting Option AMOs section |
| July 9, 2021 | From v10 to v11 | Changed | HP Engage One Pro Bar Code Scanner section |
| August 9, 2021 | From v11 to v12 | Changed | OPERATING SYSTEM section |
| | From v12 to v13 | Changed | HP Engage One Pro VESA Hubs & cable AMOs and HP Engage One |
| | | | Pro Mounting Option AMOs sections |
| August 25, 2021 | From v13 to v14 | Changed | Integrated Camara section |
| September 21, 2021 | From v14 to v15 | Changed | HP Engage One Pro Bar Code Scanner section |
| October 8, 2021 | From v15 to v16 | Changed | PROCESSORS section |
| October 22, 2021 | From v16 to v17 | Changed | At A Glance section |
| November 2, 2021 | From v17 to v18 | Changed | ENVIRONMENTAL & INDUSTRY section |
| December 16, 2021 | From v18 to v19 | Changed | HP Engage One Pro VESA hub and HP Engage One Pro Slim VESA |
| · | | | Mount |
| January 19, 2022 | From v19 to v20 | Changed | OPERATING SYSTEM section |
| February 13, 2022 | From v20 to v21 | Changed | OPERATING SYSTEM section |
| February 25, 2022 | From v21 to v22 | Changed | ENVIRONMENTAL & INDUSTRY section |
| March 9, 2022 | From v22 to v23 | Changed | ENVIRONMENTAL & INDUSTRY section |
| March 18, 2022 | From v23 to v24 | Changed | Overview – After Market Options section |
| March 24, 2022 | From v24 to v25 | Changed | Format page 9 |
| May 2, 2022 | From v25 to v26 | Changed | OPERATING SYSTEM section |
| | | Removed | HP Engage One Serial USB Thermal Printer |
| May 24, 2022 | From v26 to v27 | Changed | OPERATING SYSTEM section |
| June 29, 2022 | From v27 to v28 | Changed | Memory section |
| August 10, 2022 | From v28 to v29 | Changed | WEIGHTS & DIMENSIONS section |
| September 12, 2022 | From v29 to v30 | Added | HP All-in-One Adjustable Height Stand to AMOs section |
| October 7, 2022 | From v30 to v31 | Changed | SOLID STATE STORAGE section |



Copyright © 2022 HP Development Company, L.P.

All rights reserved. Microsoft, Windows, Windows 7, Windows 8, and Windows 10 are registered trademarks or trademarks of Microsoft Corporation in the U.S. and/or other countries. Intel®, Celeron®, Pentium® and Core™ are registered trademarks or trademarks of Intel Corporation in the U.S. and/or other countries. Linux is the registered trademark of Linus Torvalds in the U.S. and other countries. Bluetooth® is a registered trademark of its proprietor and used by HP Inc. under license. ENERGY STAR® is a registered trademark owned by the U.S. Environmental Protection Agency.

The information contained herein is subject to change without notice. The only warranties for HP products are set forth in the express limited warranty statements accompanying such products. Nothing herein should be construed as constituting an additional warranty. HP shall not be liable for technical or editorial errors or omissions contained herein.

